







Company Profile Who are we?

Lanark Trading, established in 1972, has built its reputation as a key distributor of architectural, industrial and commercial lighting and electrical product solutions.

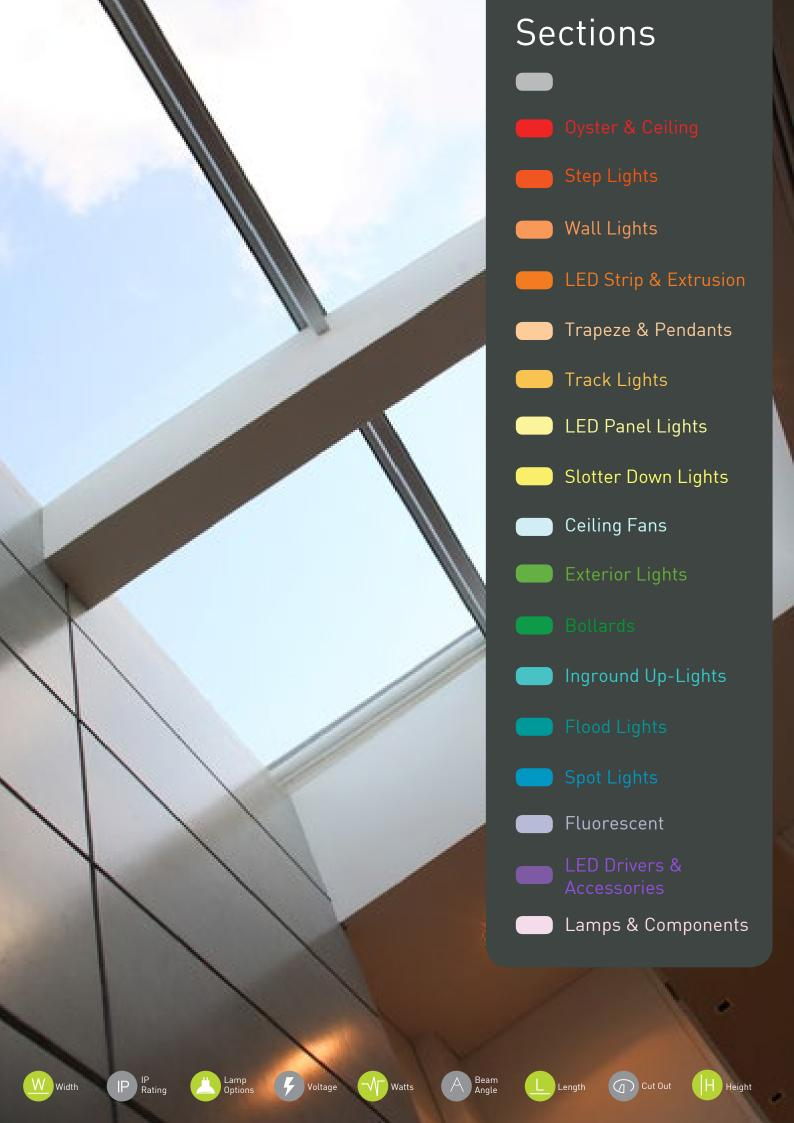
Lanark have since built solid foundations with extensive networks in national electrical wholesale supply channels as well as architectural and construction industry partners. Lanark source high quality, cost-effective products whilst offering an informed and professional service to their clientele.

Portfolio

Our portfolio of installation is sophisticated and representative of the high calibre projects Lanark have undertaken, including Audi Centre, Caversham House, Kalgoorlie Health Campus and various multiresidential apartments. Our client relationships have been built through our efficient operations, high-level lighting education and cost-effective, high quality solutions enjoyed by our end user.

Lighting Solutions

We understand your lighting needs and project requirements and have a wide range of lighting solutions for any budget. Whether your project requires industrial high out-put luminaires for a tunnel or a detailed LED design solution for jewellery store, Lanark are able to offer the latest technology and lighting design solutions at the most competitive price in the industry. From LED, Metal Halide, Fluorescent and Halogen, Lanark can offer a diverse range of lighting technology tailored to suit your project needs. Lanark invests in knowledge; our personnel have thorough industry experience and attain a high-level of lighting education from key industry bodies. Our tailored product solutions comply with all the latest regulatory codes with readily available technical data and warranties as required. Should you require lighting advice, lighting design or specification for any projects you may have on the horizon please don't hesitate to contact us.



Down Lights

Part No. / Product	Pg.
21280, 21281, 21282, 21283 LED ASTRA CABINET LIGHT	22
BARRIERLEDWH13W3K, BARRIERLEDBC13W3K LED BARRIER DOWN LIGHT	18
DL108SIL163, DL108WHT163, DL108SIL164, DL108WHT164 LED ROUND DOWN LIGHT	31
EXCD4010WD EXCALIBUR	19
FLUXMA15W3K, FLUXWH15W3K FLUX FIXED LED DOWN LIGHT	19
HALO10W3K LED HALO 10W DOWN LIGHT	20
HALO13W3K LED HALO 13W DOWN LIGHT	20
LAN70C RECTANGULAR METAL HALIDE SHOP LIGHT	39
LAN70 ROUND METAL HALIDE SHOP LIGHT	39
LAN150C RECTANGULAR METAL HALIDE SHOP LIGHT	40
LAN150 ROUND METAL HALIDE SHOP LIGHT	40
LAN332SC, LAN332WH QUICK RELEASE DOWN LIGHT	34
LAN336SC, LAN336WH SQUARE QUICK RELEASE DOWN LIGHT	35
LAN338 SQUARE ADJUSTABLE DOWN LIGHT	34
LAN340SC ROUND ADJUSTABLE DOWN LIGHT	34
LAN343SC, LAN343WH ROUND 2-WAY TILT DOWN LIGHT	35
LAN344SC, LAN344WH SQUARE 2-WAY TILT DOWN LIGHT	34
LAN348 ROUND ADJUSTABLE GOOSENECK GIMBLE	35
LAN494SS, LAN494WH IP54 SEALED DOWN LIGHT	35
LAN883SC ROUND STARLIGHT	40
LAN884-20W-SCH SQUARE STARLIGHT	41
LAN1113-SIL, LAN1113-WH E27 RECESSED DOWN LIGHT	38
LAN3115A, LAN3115SS SQUARE TILT DOWN LIGHT	32
LAN3116A, LAN3116SS ROUND TILT DOWN LIGHT	33
LAN3117A, LAN3117SS SQUARE LOW GLARE DOWN LIGHT	32
LAN3118A, LAN3118SS ROUND LOW GLARE DOWN LIGHT	33
LAN4116SS, LAN4116A ROUND CENTRE TILT DOWN LIGHT	33
LAN4117A, LAN4117SS SQUARE CENTRE TILT DOWN LIGHT	33
LAN8014-3K, LAN8014-4K ROUND PLC DOWN LIGHT RECESSED	38
LAN8020 ROUND PLC DOWN LIGHT RECESSED	38
LAN8021 SQUARE PLC DOWN LIGHT RECESSED	38
LAN8031 SQUARE PLC DOWN LIGHT RECESSED	39
LAN8876-70W-3K-WHT, LAN8876-70W-4K-WHT SQUARE METAL HALIDE RECESSED DOWN LIGHT	40
LAN10029-118, LAN10029-218, LAN10029-126, LAN10029-226 ROUND PLC DOWN LIGHT RECESSED	39
LAN10041 METAL HALIDE G12 DOWN LIGHT	32
LAN10057 METAL HALIDE G12 DOWN LIGHT	32
LANA5W MOUNTING RING TO SUIT EVOLVE 50 IP20	30
LANCAB3WDC-CW, LANCAB3WDC-WW LED MINI DOWN LIGHT	21
LANCFL4S, LANCFL4W SMALL ROUND SIDE ENTRY DOWN LIGHT	37
LANCFL6S, LANCFL6W LARGE ROUND SIDE ENTRY DOWN LIGHT	37

Down Lights cont.

Part No. / Product	Pg.
21280, 21281, 21282, 21283 LED ASTRA CABINET LIGHT	22
BARRIERLEDWH13W3K, BARRIERLEDBC13W3K LED BARRIER DOWN LIGHT	18
DL108SIL163, DL108WHT163, DL108SIL164, DL108WHT164 LED ROUND DOWN LIGHT	31
EXCD4010WD EXCALIBUR	19
FLUXMA15W3K, FLUXWH15W3K FLUX FIXED LED DOWN LIGHT	19
HALO10W3K LED HALO 10W DOWN LIGHT	20
HALO13W3K LED HALO 13W DOWN LIGHT	20
LAN70C RECTANGULAR METAL HALIDE SHOP LIGHT	39
LAN70 ROUND METAL HALIDE SHOP LIGHT	39
LAN150C RECTANGULAR METAL HALIDE SHOP LIGHT	40
LAN150 ROUND METAL HALIDE SHOP LIGHT	40
LAN332SC, LAN332WH QUICK RELEASE DOWN LIGHT	34
LAN336SC, LAN336WH SQUARE QUICK RELEASE DOWN LIGHT	35
LAN338 SQUARE ADJUSTABLE DOWN LIGHT	34
LAN340SC ROUND ADJUSTABLE DOWN LIGHT	34
LAN343SC, LAN343WH ROUND 2-WAY TILT DOWN LIGHT	35
LAN344SC, LAN344WH SQUARE 2-WAY TILT DOWN LIGHT	34
LAN348 ROUND ADJUSTABLE GOOSENECK GIMBLE	35
LAN494SS, LAN494WH IP54 SEALED DOWN LIGHT	35
LAN883SC ROUND STARLIGHT	40
LAN884-20W-SCH SQUARE STARLIGHT	41
LAN1113-SIL, LAN1113-WH E27 RECESSED DOWN LIGHT	38
LAN3115A, LAN3115SS SQUARE TILT DOWN LIGHT	32
LAN3116A, LAN3116SS ROUND TILT DOWN LIGHT	33
LAN3117A, LAN3117SS SQUARE LOW GLARE DOWN LIGHT	32
LAN3118A, LAN3118SS ROUND LOW GLARE DOWN LIGHT	33
LAN4116SS, LAN4116A ROUND CENTRE TILT DOWN LIGHT	33
LAN4117A, LAN4117SS SQUARE CENTRE TILT DOWN LIGHT	33
LAN8014-3K, LAN8014-4K ROUND PLC DOWN LIGHT RECESSED	38
LAN8020 ROUND PLC DOWN LIGHT RECESSED	38
LAN8021 SQUARE PLC DOWN LIGHT RECESSED	38
LAN8031 SQUARE PLC DOWN LIGHT RECESSED	39
LAN8876-70W-3K-WHT, LAN8876-70W-4K-WHT SQUARE METAL HALIDE RECESSED DOWN LIGHT	40
LAN10029-118, LAN10029-218, LAN10029-126, LAN10029-226 ROUND PLC DOWN LIGHT RECESSED	39
LAN10041 METAL HALIDE G12 DOWN LIGHT	32
LAN10057 METAL HALIDE G12 DOWN LIGHT	32
LANA5W MOUNTING RING TO SUIT EVOLVE 50 IP20	30
LANCAB3WDC-CW, LANCAB3WDC-WW LED MINI DOWN LIGHT	21
LANCFL4S, LANCFL4W SMALL ROUND SIDE ENTRY DOWN LIGHT	37

Down lights cont.

Part No. / Product	Pg.
21280, 21281, 21282, 21283 LED ASTRA CABINET LIGHT	22
BARRIERLEDWH13W3K, BARRIERLEDBC13W3K LED BARRIER DOWN LIGHT	18
DL108SIL163, DL108WHT163, DL108SIL164, DL108WHT164 LED ROUND DOWN LIGHT	31
EXCD4010WD EXCALIBUR	19
FLUXMA15W3K, FLUXWH15W3K FLUX FIXED LED DOWN LIGHT	19
HALO10W3K LED HALO 10W DOWN LIGHT	20
HALO13W3K LED HALO 13W DOWN LIGHT	20
LAN70C RECTANGULAR METAL HALIDE SHOP LIGHT	39
LAN70 ROUND METAL HALIDE SHOP LIGHT	39
LAN150C RECTANGULAR METAL HALIDE SHOP LIGHT	40
LAN150 ROUND METAL HALIDE SHOP LIGHT	40
LAN332SC, LAN332WH QUICK RELEASE DOWN LIGHT	34
Oyster and Ceiling I	_ights
19410, 19411 ELITE SURFACE MOUNTED CEILING LIGHT	50
19413, 19414 ALPHA SURFACE MOUNTED CEILING LIGHT	50
FA150HSJ S URFACE MOUNTED CANOPY LIGHT	51
GE241022, GE241040 SQUARE FLUORESCENT	49
LAN2151, LAN2152, LAN2153 ALABASTER OYSTER	43
LAN2400-22, LAN2400-32, LAN2400-40 SLIMLINE OPAL FLUORESCENT OYSTER	43
LAN2400-350LED-20W-3K LED CEILING MOUNTED OYSTER	43
LAN2500-350 SQUARE LED OYSTER 20W 3000K	44
LAN4300, LAN4400, LAN4500 SPIKE CLIP OYSTER	44
LAN4300LED, LAN4400LED SPIKE CLIP OYSTER	44
LAN4380 ROUND SURFACE MOUNTED OYSTER	47
LAN6930-12WLED PRISAYA LED OYSTER	48
LAN6930-E27, LAN6940-E27 PRISAYA OYSTER	48
LAN6940-2XE27 PRISAYA OYSTER	48
LAN6940-20WLED PRISAYA LED OYSTER	48
LAN7471, LAN7472 SQUARE SURFACE MOUNT SPIKE CLIP WALL LIGHT	44
LANALYSIA330LED LED ALYSIA OYSTER 15W	42
LANASTRA300-LED24W LED ASTRA OYSTER	42
LANCG8WLED4K, LANCG12WLED4K,	
LANCG18WLED4K, LANCG25WLED4K SLIMLINE LED DIFFUSED INTERLINKABLE	52
LANCOBSMWH15W3K, LANCOBSMWH15W4K LED SURFACE MOUNTED 15W IP54 DOWN LIGHT	49
LAN-ECLIPSE12W-3K-D, LAN-ECLIPSE12W-4K-D ECLIPSE LED 12W OYSTER	45
LAN-ECLIPSE18W-3K-D, LAN-ECLIPSE18W-4K-D ECLIPSE LED 18W OYSTER	45
LAN-ECLIPSE18WCC ECLIPSE LED 18W COLOUR CHANGEABLE OYSTER	45
LAN-ECLIPSE25W-3K-D, LAN-ECLIPSE25W-4K-D ECLIPSE LED 25W OYSTER	45

Oyster & Ceiling Lights cont.

Part No. / Product	Pg.
LAN-ECLIPSE25WCC ECLIPSE LED 25W COLOUR CHANGEABLE OYSTER	46
LANMC2000BLK ROUND CEILING LIGHT	50
LANPLASTH40WLED4K SURFACE MOUNT LED BATTEN	52
LAN-SLICE150, LAN-SLICE170 SURFACE MOUNTED LED LOW PROFILE OYSTER	49
LANTUBUSPR02-18, LANTUBUSPR02-26 SURFACE MOUNT PLC DOWN LIGHT	49
SBN961LED SURFACE MOUNTED CANOPY LIGHT	50
SBN961150REC RECESSED LED CANOPY LIGHT	51
SBN961150SM SURFACE MOUNTED LED CANOPY LIGHT	51
SBN961250, SBN961400 SURFACE MOUNTED CANOPY LIGHT	51

Step Lights

19978, 19979 ROUND SURFACE MOUNTED STEP LIGHT	56
19980, 19981 SQUARE SURFACE MOUNTED STEP LIGHT	56
GL034ANW, GL034AWW LED WALL LIGHT	54
LAN2013B, LAN2013SS, LAN2013S ROUND RECESSED STEP LIGHT	57
LAN2015B, LAN2015SS, LAN2015S EYELID STEP LIGHT	57
LAN-DOMERND ROUND STEP LIGHT	57
LAN-DOMESQ SQUARE STEP LIGHT	57
LANGS-031 SQUARE STEP LIGHT	58
LANGS-032 SQUARE STEP LIGHT	58
LANGS-033 SQUARE WALL LIGHT	54
LANLADDER100S LED EXTERNAL WALL LIGHT	54
LANLADDER150S LED EXTERNAL WALL LIGHT	54
LAN-SLIM3K-ROUND SLIM ROUND LED STEP LIGHT	56
LAN-SLIM3K-SQUARE SLIM SQUARE LED STEP LIGHT	56
LANSTEPRD3W3K ROUND STEP LIGHT	55
LANSTEPSQ3W3K SQUARE STEP LIGHT	55
WL050WB WALL BOX	55
WL050WW, WL050NW LED STEP LIGHT	55

Wall Lights

Part No. / Product	Pg.
19400, 19401 ALPHA 1 WALL MOUNTED LIGHT	71
19402, 19403 ALPHA 2 WALL MOUNTED LIGHT	71
19404, 19405 ELITE 1 WALL MOUNTED LIGHT	72
19406, 19407 ELITE 2 WALL MOUNTED LIGHT	72
19462, 19463 X-WAVE WALL LIGHT	61
19464, 19465 I-BOOK WALL LIGHT	62
CL3324 RECESSED BRICKLIGHT	80
CL3325 SURFACE MOUNTED BRICKLIGHT	80
CL542141 SURFACE MOUNTED GRILL BULKHEAD	76
CL542142 SURFACE MOUNTED EYELID BULKHEAD	76
CL542144 SURFACE MOUNTED OPEN FACE BULKHEAD	76
CLBD601 SURFACE MOUNTED BRICKLIGHT	80
CLBD602 SURFACE MOUNTED BRICKLIGHT	80
CLWL21STSES, CLWL21STS118 SURFACE MOUNTED EXTERIOR WALL LIGHT	71
CLWL22STSES, CLWL22STS118 SURFACE MOUNTED EXTERIOR WALL LIGHT	71
ECHOSIL9W3K, ECHOBLK9W3K ECHO SM UP AND DOWN LED WALL LIGHT	74
LAN2010/BLK, LAN2010/SS, LAN2010/SL UP & DOWN UNI-LIGHT SPOTLIGHT	64
LAN2010T/BLK, LAN2010T/SS, LAN2010T/SL UP & DOWN UNI-LIGHT SPOTLIGHT	64
LAN2030BK, LAN2030SS, LAN2030SIL ADJUSTABLE WALL SPOTLIGHT	63
LAN2030T/BLK, LAN2030T/SS, LAN2030T/SIL ADJUSTABLE WALL SPOTLIGHT	64
LAN2040BK, LAN2040SS, LAN2040SIL FIXED WALL DOWN LIGHT	65
LAN2040T/BLK, LAN2040T/SS, LAN2040T/SIL FIXED WALL DOWN LIGHT	64
LAN2122B, LAN2122S 265MM GRILL GUARD BUNKER	78
LAN2124B, LAN2124S 265MM PLAIN BUNKER	78
LAN2124BLK23WLED4K, LAN2124SIL23WLED4K 265MM LED PLAIN BUNKER	77
LAN2132B, LAN2132S 365MM GRILL GUARD BUNKER	78
LAN2134B, LAN2134S 365MM PLAIN BUNKER	78
LAN2134BLK23WLED4K, LAN2134SIL23WLED4K 365MM LED PLAIN BUNKER	77
LAN2154 ALABASTER WALL LIGHT	62
LAN4305 SURFACE MOUNTED SPIKE CLIP WALL LIGHT	62
LAN7473 SURFACE MOUNT SPIKE CLIP WALL LIGHT	62
LAN8028B, LAN8028S SURFACE MOUNTED DIE CAST	63
LAN20101BLK, LAN20101TI UP & DOWN GU10 WALL LIGHT	65
LAN20301BLK, LAN20301TI ADJUSTABLE WALL SPOTLIGHT	65
LAN20401BLK, LAN20401TI FIXED DOWN ONLY WALL LIGHT	65
LAN101104GRY UP AND DOWN LED WALL LIGHT	75
LAN101105GRY UP AND DOWN LED WALL LIGHT	75
LAN102102GRY ADJUSTABLE SPOT LIGHT	63
LAN201102STS MINI RECTANGLE WALL LIGHT	75

Wall Lights cont.

Part No. / Product	Pg.
LAN201103STS RECTANGLE WALL LIGHT	75
LAN304102GRY, LAN304102SIL ROUND EXTERIOR BUNKER	77
LANDRIFTBK6W3K, LANDRIFTSIL6W3K DRIFT WALL LIGHT	61
LAN-FADE3K FADE WALL LIGHT LED	60
LAN-FOCUSIP, LAN-FOCUSIPBLK SURFACE MOUNTED UP & DOWN WALL LIGHT	60
LAN-FOCUS SURFACE MOUNTED UP & DOWN WALL LIGHT	60
LANHORIZONOV12W3K, LANHORIZONOV12W4K HORIZON OVAL PLAIN BUNKER	76
LANHORIZONRD12W3K, LANHORIZONRD12W4K HORIZON ROUND PLAIN BUNKER	77
LANMR3010BLK ROUND UP & DOWN WALL LIGHT	72
LANMR3010STS ROUND UP & DOWN WALL LIGHT	72
LANMR4010BLK ROUND UP & DOWN WALL LIGHT	73
LANMR6010STS ROUND UP & DOWN WALL LIGHT	73
LANMS3010BLK SQUARE UP & DOWN WALL LIGHT	73
LANMS3010STS SQUARE UP & DOWN WALL LIGHT	74
LANMS6010BLK SQUARE UP & DOWN WALL LIGHT	74
LANUDR15302 ROUND UP & DOWN WALL LIGHT	73
LANWAVEBB3K WAVE LED	61
LAN-WEDGE5K WEDGE UP & DOWN WALL LIGHT	61
MC010S LED MINI CUBE WALL LIGHT	69
MC015SNW, MC015SWW, MC015SBL LED MINI CUBE WALL LIGHT	69
MC020SWW, MC020SNW LED MINI CUBE WALL LIGHT	69
MC025SNW, MC025SBL LED MINI CUBE WALL LIGHT	69
MC040WW, MC040NW LED WALL LIGHT	68
MC050WW, MC050NW LED DECORATIVE WALL LIGHT	68
MF02IP, MS02IP LED ADJUSTABLE MINI WALL LIGHT	68
ML02WW, ML02NW LED DECORATIVE MINI LIGHT	70
ML03WW, ML03NW LED MINI HALO WALL LIGHT	70
OCTOLEDWW, OCTOLEDNW LED ROTATABLE OCTAGONAL WALL LIGHT	70
WL041IP LED FAN EFFECT WALL LIGHT	70
WL060WW, WL060NW, WL160WW, W160NW LED WALL LIGHT	67
WL070A, WL170A, WL370A UP AND DOWN LED WALL LIGHT	66
WL070RGB UP AND DOWN LED WALL LIGHT RGB	66
WL075AWW, WL075ANW, WL175ANW LED WALL LIGHT	66
WL075CARGB LED WALL LIGHT RGB	66
WL140AFWW, WL140AFNW, WL240AFWW, WL240AFNW LED WALL LIGHT	67
WL220AMAINS LED WALL LIGHT	67
WL220A, WL020ABLK, WL320A LED WALL LIGHT	67
WL220CARGB, WL021CARGB LED WALL LIGHT RGB	68

LED Strip & Extrusion

LANEXTO02 ALUMINIUM EXTRUSION 84 LANEXT013R ALUMINIUM EXTRUSION 84 LANEXT017R ALUMINIUM EXTRUSION 85 LANEXT1616C ALUMINIUM EXTRUSION 85 LANEXT1616C ALUMINIUM CORNER EXTRUSION 85 LANEXT1616GC ALUMINIUM CORNER EXTRUSION 85 LANESO500RGB-N, LANS5050WW-N LED STRIP LIGHTING 82 LANSS0500W-P, LANS5050WW-P LED STRIP LIGHTING 82 LANSS050W-P, LANS5050WW-P LED STRIP LIGHTING 83 LANSS151W-N, LANS5151WW-N LED STRIP LIGHTING 83 AND STRIP LIGHTING 83 Trapeze & Pendants 83 19599, 19605, 19603, 19598, 19604, 19602 PANDORA LED PENDANT 87 35002 JUPITER LED PENDANT 87 35002 JUPITER LED PENDANT 88 35021 BOOMERANG 40 LED PENDANT 88 35021 BOOMERANG 50 LED PENDANT 88 35021 BOOMERANG 50 LED PENDANT 88 25040, 35041 VENUS 40 LED PENDANT 88 LAN-CYL3K LED PENDANT 87 LANHB200W4K HIGH BAY LED 200W 4K 89 LANHBPCREF HIGH BAY LED 200W 4K 89 LANHBPCREF HIGH BAY LED 200W 4K 89 LANHL-1/4C TRAPEZE CABLE 86 LANWL-33B-50, LANWL-03B-100 TRAPEZE STAND OFF SET LANWL-014 TRAPEZE HEAD 86 LANWL-901 ELBOW JOINT TRAPEZE CABLE 86	Part No. / Product	Pg.
LANEXTO11 ALUMINIUM EXTRUSION 84 LANEXT1616C ALUMINIUM CORNER EXTRUSION 85 LANEXT1616SQ ALUMINIUM CORNER EXTRUSION 85 LANEXT1616SQ ALUMINIUM CORNER EXTRUSION 85 LANEXT1616SQ ALUMINIUM CORNER EXTRUSION 85 LANEDROPE LED ROPE 82 LANS5050RGB-N, LANS5050RGB-IP65 RGB LED STRIP LIGHTING 82 LANS5050W-N, LANS5050W-N LED STRIP LIGHTING 82 LANS5050W-PP, LANS5050WW-P LED STRIP LIGHTING 82 LANS5151W-IP65, LANS5151WW-IP65 LED STRIP LIGHTING 83 LANS5151W-N, LANS5151WW-IP65 LED STRIP LIGHTING 83 LANS5151W-N, LANS5151WW-N LED STRIP LIGHTING 83 LANS5151W-N, LANS5151WW-N LED STRIP LIGHTING 83 25020 BOOMERANG 40 LED PENDANT 87 25020 BOOMERANG 50 LED PENDANT 88 25021 BOOMERANG 50 LED PENDANT 88 25021 BOOMERANG 50 LED PENDANT 88 25021 BOOMERANG 50 LED PENDANT 88 LAN-CYL3K LED PENDANT 88 LAN-CYL3K LED PENDANT 88 LAN-CYL3K LED PENDANT 88 LANHB200W4K HIGH BAY LED 200W 4K 89 LANHBPCREF HIGH BAY LED 200W 4K 89 LANHBPCREF HIGH BAY LED 200W 4K 89 LANWL-1/4C TRAPEZE CABLE 86 LANWL-03B-50, LANWL-03B-100 TRAPEZE STAND OFF SET 86 LANWL-04 TRAPEZE HEAD 86	LANEXT002 ALUMINIUM EXTRUSION	84
LANEXT017R ALUMINIUM EXTRUSION 85 LANEXT1616C ALUMINIUM CORNER EXTRUSION 85 LANEXT1616SQ ALUMINIUM CORNER EXTRUSION 85 LANLEDROPE LED ROPE 82 LANS5050RGB-N, LANS5050RGB-IP65 RGB LED STRIP LIGHTING 82 LANS5050W-N, LANS5050WW-N LED STRIP LIGHTING 82 LANS5050W-PP, LANS5050WW-P LED STRIP LIGHTING 82 LANS5151W-IP65, LANS5151WW-IP65 LED STRIP LIGHTING 83 LANS5151W-N, LANS5151WW-N LED STRIP LIGHTING 83 S002 JUPITER LED PENDANT 87 S5020 BOOMERANG 40 LED PENDANT 87 S5021 BOOMERANG 50 LED PENDANT 88 S5021 BOOMERANG 50 LED PENDANT 88 S5021 BOOMERANG 50 LED PENDANT 88 LAN-CYL3K LED PENDANT 88 LAN-CYL3K LED PENDANT 88 LANHB200W4K HIGH BAY LED 200W 4K 89 LANHBPCREF HIGH BAY LED 200W 4K 89 LANHBPCREF HIGH BAY LED 200W 4K 89 LANWL-1/4C TRAPEZE CABLE 86 LANWL-1/4C TRAPEZE CABLE 86 LANWL-004 TRAPEZE HEAD 86	LANEXT003R ALUMINIUM EXTRUSION	84
LANEXT1616C ALUMINIUM CORNER EXTRUSION 85 LANEXT1616SQ ALUMINIUM CORNER EXTRUSION 85 LANLEDROPE LED ROPE 82 LANS5050RGB-N, LANS5050RGB-IP65 RGB LED STRIP LIGHTING 82 LANS5050W-N, LANS5050WW-N LED STRIP LIGHTING 82 LANS5050W-PP, LANS5050WW-P LED STRIP LIGHTING 82 LANS5050W-PP, LANS5050WW-P LED STRIP LIGHTING 82 LANS5151W-IP65, LANS5151WW-IP65 LED STRIP LIGHTING 83 LANS5151W-N, LANS5151WW-N LED STRIP LIGHTING 83 Trapeze & Pendants 83 19599, 19605, 19603, 19598, 19604, 19602 PANDORA LED PENDANT 87 35002 JUPITER LED PENDANT 87 35002 BOOMERANG 40 LED PENDANT 88 35021 BOOMERANG 50 LED PENDANT 88 35021 BOOMERANG 50 LED PENDANT 88 25040, 35041 VENUS 40 LED PENDANT 88 LAN-CYL3K LED PENDANT 87 LANHB200W4K HIGH BAY LED 200W 4K 89 LANHBPCREF HIGH BAY LED 200W 4K 89 LANLJH6-42W, LANTJH6-70W SUSPENDED DECORATIVE HIGH BAY 88 LANWL-1/4C TRAPEZE CABLE 86 LANWL-03B-50, LANWL-03B-100 TRAPEZE STAND OFF SET 86 LANWL-04 TRAPEZE HEAD 86	LANEXT011 ALUMINIUM EXTRUSION	84
LANEXTI616SQ ALUMINIUM CORNER EXTRUSION 85 LANLEDROPE LED ROPE 82 LANS5050RGB-N, LANS5050RGB-IP65 RGB LED STRIP LIGHTING 82 LANS5050W-N, LANS5050WW-N LED STRIP LIGHTING 82 LANS5050W-PP, LANS5050WW-P LED STRIP LIGHTING 82 LANS5050W-PP, LANS5050WW-P LED STRIP LIGHTING 83 LANS5151W-IP65, LANS5151WW-IP65 LED STRIP LIGHTING 83 LANS5151W-N, LANS5151WW-N LED STRIP LIGHTING 83 Trapeze & Pendants 87 19599, 19605, 19603, 19598, 19604, 19602 PANDORA LED PENDANT 87 35002 JUPITER LED PENDANT 87 35020 BOOMERANG 40 LED PENDANT 88 35021 BOOMERANG 50 LED PENDANT 88 35040, 35041 VENUS 40 LED PENDANT 88 LAN-CYL3K LED PENDANT 87 LANHB200W4K HIGH BAY LED 200W 4K 89 LANHBPCREF HIGH BAY LED 200W 4K 89 LANHBPCREF HIGH BAY LED 200W 4K 89 LANWL-1/4C TRAPEZE CABLE 86 LANWL-03B-50, LANWL-03B-100 TRAPEZE STAND OFF SET 86 LANWL-04 TRAPEZE HEAD 86	LANEXT017R ALUMINIUM EXTRUSION	84
LANLEDROPE LED ROPE LANS5050RGB-N, LANS5050RGB-IP65 RGB LED STRIP LIGHTING LANS5050W-N, LANS5050WW-N LED STRIP LIGHTING LANS5050W-PP, LANS5050WW-P LED STRIP LIGHTING LANS50519W-IP65, LANS5151WW-IP65 LED STRIP LIGHTING LANS5151W-N, LANS5151WW-N LED STRIP LIGHTING ANS5151W-N, LANS5151WW-N LED STRIP LIGHTING Trapeze & Pendants 19599, 19605, 19603, 19598, 19604, 19602 PANDORA LED PENDANT 35002 JUPITER LED PENDANT 35020 BOOMERANG 40 LED PENDANT 35021 BOOMERANG 50 LED PENDANT 88 35040, 35041 VENUS 40 LED PENDANT 88 LAN-CYL3K LED PENDANT 88 LAN-CYL3K LED PENDANT 88 LAN-B200W4K HIGH BAY LED 200W 4K 89 LANHBPCREF HIGH BAY LED 200W 4K 89 LANHBPCREF HIGH BAY LED 200W 4K 80 LANHBPCREF HIGH BAY LED 200W 4K 80 LANWL-1/4C TRAPEZE CABLE 80 LANWL-1/4C TRAPEZE CABLE 80 LANWL-004 TRAPEZE HEAD	LANEXT1616C ALUMINIUM CORNER EXTRUSION	85
LANS5050RGB-N, LANS5050RGB-IP65 RGB LED STRIP LIGHTING LANS5050W-N, LANS5050WW-N LED STRIP LIGHTING LANS5050W-PP, LANS5050WW-P LED STRIP LIGHTING LANS5151W-IP65, LANS5151WW-IP65 LED STRIP LIGHTING LANS5151W-N, LANS5151WW-N LED STRIP LIGHTING 33 LANS5151W-N, LANS5151WW-N LED STRIP LIGHTING 37 35002 JUPITER LED PENDANT 35020 BOOMERANG 40 LED PENDANT 35021 BOOMERANG 50 LED PENDANT 383 36040, 35041 YENUS 40 LED PENDANT 484 LAN-CYL3K LED PENDANT 487 LANHB200W4K HIGH BAY LED 200W 4K LANHBPCREF LED BAY LED 200W 4K LANWL-1/4C TRAPEZE CABLE LANWL-03B-50, LANWL-03B-100 TRAPEZE STAND OFF SET LANWL-004 TRAPEZE HEAD	LANEXT1616SQ ALUMINIUM CORNER EXTRUSION	85
LANS5050W-N, LANS5050W-N LED STRIP LIGHTING LANS5050W-PP, LANS5050WW-P LED STRIP LIGHTING LANS5151W-IP65, LANS5151WW-IP65 LED STRIP LIGHTING ANS5151W-N, LANS5151WW-N LED STRIP LIGHTING S3 LANS5151W-N, LANS5151WW-N LED STRIP LIGHTING Trapeze & Pendants 19599, 19605, 19603, 19598, 19604, 19602 PANDORA LED PENDANT 35002 JUPITER LED PENDANT 35020 BOOMERANG 40 LED PENDANT 35021 BOOMERANG 50 LED PENDANT 88 35040, 35041 VENUS 40 LED PENDANT 88 LAN-CYL3K LED PENDANT 87 LANHB200W4K HIGH BAY LED 200W 4K LANHBPCREF HIGH BAY LED 200W 4K LANHBPCREF HIGH BAY LED 200W 4K LANHJH6-42W, LANTJH6-70W SUSPENDED DECORATIVE HIGH BAY LANWL-1/4C TRAPEZE CABLE LANWL-03B-50, LANWL-03B-100 TRAPEZE STAND OFF SET LANWL-04 TRAPEZE HEAD	LANLEDROPE LED ROPE	82
LANS5050W-PP, LANS5050WW-P LED STRIP LIGHTING LANS5151W-IP65, LANS5151WW-IP65 LED STRIP LIGHTING S3 LANS5151W-N, LANS5151WW-N LED STRIP LIGHTING Trapeze & Pendants 19599, 19605, 19603, 19598, 19604, 19602 PANDORA LED PENDANT 35002 JUPITER LED PENDANT 35020 BOOMERANG 40 LED PENDANT 35021 BOOMERANG 50 LED PENDANT 88 35040, 35041 VENUS 40 LED PENDANT 88 LAN-CYL3K LED PENDANT 87 LANHB200W4K HIGH BAY LED 200W 4K LANHBPCREF HIGH BAY LED 200W 4K LANHBPCREF HIGH BAY LED 200W 4K LANTJH6-42W, LANTJH6-70W SUSPENDED DECORATIVE HIGH BAY LANWL-1/4C TRAPEZE CABLE LANWL-03B-50, LANWL-03B-100 TRAPEZE STAND OFF SET LANWL-004 TRAPEZE HEAD	LANS5050RGB-N, LANS5050RGB-IP65 RGB LED STRIP LIGHTING	82
LANS5151W-IP65, LANS5151WW-IP65 LED STRIP LIGHTING Trapeze & Pendants 19599, 19605, 19603, 19598, 19604, 19602 PANDORA LED PENDANT 35002 JUPITER LED PENDANT 35020 BOOMERANG 40 LED PENDANT 35021 BOOMERANG 50 LED PENDANT 35040, 35041 VENUS 40 LED PENDANT 48 35040, 35041 VENUS 40 LED PENDANT 48 48 40AN-CYL3K LED PENDANT 48 40AN-CYL3K LED PENDANT 48 40AN-CYL3K LED PENDANT 48 40AN-CYL3K LED PENDANT 40AN-CYL3K LED	LANS5050W-N, LANS5050WW-N LED STRIP LIGHTING	82
LANS5151W-N, LANS5151WW-N LED STRIP LIGHTING Trapeze & Pendants 19599, 19605, 19603, 19598, 19604, 19602 PANDORA LED PENDANT 35002 JUPITER LED PENDANT 35020 BOOMERANG 40 LED PENDANT 35021 BOOMERANG 50 LED PENDANT 88 35040, 35041 VENUS 40 LED PENDANT 88 LAN-CYL3K LED PENDANT 87 LANHB200W4K HIGH BAY LED 200W 4K 89 LANHBPCREF HIGH BAY LED 200W 4K 89 LANTJH6-42W, LANTJH6-70W SUSPENDED DECORATIVE HIGH BAY LANWL-1/4C TRAPEZE CABLE 86 LANWL-03B-50, LANWL-03B-100 TRAPEZE STAND OFF SET 86	LANS5050W-PP, LANS5050WW-P LED STRIP LIGHTING	82
Trapeze & Pendants 19599, 19605, 19603, 19598, 19604, 19602 PANDORA LED PENDANT 35002 JUPITER LED PENDANT 35020 BOOMERANG 40 LED PENDANT 35021 BOOMERANG 50 LED PENDANT 35040, 35041 VENUS 40 LED PENDANT 48 LAN-CYL3K LED PENDANT 48 LAN-CYL3K LED PENDANT 48 LANHB200W4K HIGH BAY LED 200W 4K 48 LANHBPCREF HIGH BAY LED 200W 4K 489 LANTJH6-42W, LANTJH6-70W SUSPENDED DECORATIVE HIGH BAY LANWL-1/4C TRAPEZE CABLE 46 LANWL-03B-50, LANWL-03B-100 TRAPEZE STAND OFF SET 46 LANWL-004 TRAPEZE HEAD	LANS5151W-IP65, LANS5151WW-IP65 LED STRIP LIGHTING	83
19599, 19605, 19603, 19598, 19604, 19602 PANDORA LED PENDANT 35002 JUPITER LED PENDANT 35020 BOOMERANG 40 LED PENDANT 88 35021 BOOMERANG 50 LED PENDANT 88 35040, 35041 VENUS 40 LED PENDANT 88 LAN-CYL3K LED PENDANT 87 LANHB200W4K HIGH BAY LED 200W 4K 89 LANHBPCREF HIGH BAY LED 200W 4K 89 LANTJH6-42W, LANTJH6-70W SUSPENDED DECORATIVE HIGH BAY LANWL-1/4C TRAPEZE CABLE 86 LANWL-03B-50, LANWL-03B-100 TRAPEZE STAND OFF SET 86	LANS5151W-N, LANS5151WW-N LED STRIP LIGHTING	83
19599, 19605, 19603, 19598, 19604, 19602 PANDORA LED PENDANT 35002 JUPITER LED PENDANT 35020 BOOMERANG 40 LED PENDANT 88 35021 BOOMERANG 50 LED PENDANT 88 35040, 35041 VENUS 40 LED PENDANT 88 LAN-CYL3K LED PENDANT 87 LANHB200W4K HIGH BAY LED 200W 4K 89 LANHBPCREF HIGH BAY LED 200W 4K 89 LANTJH6-42W, LANTJH6-70W SUSPENDED DECORATIVE HIGH BAY LANWL-1/4C TRAPEZE CABLE 86 LANWL-03B-50, LANWL-03B-100 TRAPEZE STAND OFF SET 86		
35002 JUPITER LED PENDANT 35020 BOOMERANG 40 LED PENDANT 88 35021 BOOMERANG 50 LED PENDANT 88 35040, 35041 VENUS 40 LED PENDANT 88 LAN-CYL3K LED PENDANT 87 LANHB200W4K HIGH BAY LED 200W 4K 89 LANHBPCREF HIGH BAY LED 200W 4K 89 LANTJH6-42W, LANTJH6-70W SUSPENDED DECORATIVE HIGH BAY LANWL-1/4C TRAPEZE CABLE 86 LANWL-03B-50, LANWL-03B-100 TRAPEZE STAND OFF SET 86 LANWL-004 TRAPEZE HEAD		Trapeze & Pendants
35020 BOOMERANG 40 LED PENDANT 88 35021 BOOMERANG 50 LED PENDANT 88 LAN-CYL3K LED PENDANT 87 LANHB200W4K HIGH BAY LED 200W 4K 89 LANHBPCREF HIGH BAY LED 200W 4K 89 LANTJH6-42W, LANTJH6-70W SUSPENDED DECORATIVE HIGH BAY LANWL-1/4C TRAPEZE CABLE 86 LANWL-03B-50, LANWL-03B-100 TRAPEZE STAND OFF SET 86 LANWL-004 TRAPEZE HEAD	19599, 19605, 19603, 19598, 19604, 19602 PANDORA LED PENDANT	87
35021 BOOMERANG 50 LED PENDANT 88 35040, 35041 VENUS 40 LED PENDANT 87 LAN-CYL3K LED PENDANT 87 LANHB200W4K HIGH BAY LED 200W 4K 89 LANHBPCREF HIGH BAY LED 200W 4K 89 LANTJH6-42W, LANTJH6-70W SUSPENDED DECORATIVE HIGH BAY LANWL-1/4C TRAPEZE CABLE 86 LANWL-03B-50, LANWL-03B-100 TRAPEZE STAND OFF SET 86 LANWL-004 TRAPEZE HEAD	35002 JUPITER LED PENDANT	87
35040, 35041 VENUS 40 LED PENDANT LAN-CYL3K LED PENDANT LANHB200W4K HIGH BAY LED 200W 4K 89 LANHBPCREF HIGH BAY LED 200W 4K 89 LANTJH6-42W, LANTJH6-70W SUSPENDED DECORATIVE HIGH BAY LANWL-1/4C TRAPEZE CABLE LANWL-03B-50, LANWL-03B-100 TRAPEZE STAND OFF SET 86 LANWL-004 TRAPEZE HEAD	35020 BOOMERANG 40 LED PENDANT	88
LAN-CYL3K LED PENDANT LANHB200W4K HIGH BAY LED 200W 4K 89 LANHBPCREF HIGH BAY LED 200W 4K 89 LANTJH6-42W, LANTJH6-70W SUSPENDED DECORATIVE HIGH BAY LANWL-1/4C TRAPEZE CABLE 86 LANWL-03B-50, LANWL-03B-100 TRAPEZE STAND OFF SET 86 LANWL-004 TRAPEZE HEAD	35021 BOOMERANG 50 LED PENDANT	88
LANHB200W4K HIGH BAY LED 200W 4K LANHBPCREF HIGH BAY LED 200W 4K 89 LANTJH6-42W, LANTJH6-70W SUSPENDED DECORATIVE HIGH BAY LANWL-1/4C TRAPEZE CABLE LANWL-03B-50, LANWL-03B-100 TRAPEZE STAND OFF SET 86 LANWL-004 TRAPEZE HEAD	35040, 35041 VENUS 40 LED PENDANT	88
LANHBPCREF HIGH BAY LED 200W 4K LANTJH6-42W, LANTJH6-70W SUSPENDED DECORATIVE HIGH BAY LANWL-1/4C TRAPEZE CABLE LANWL-03B-50, LANWL-03B-100 TRAPEZE STAND OFF SET LANWL-004 TRAPEZE HEAD 86	LAN-CYL3K LED PENDANT	87
LANTJH6-42W, LANTJH6-70W SUSPENDED DECORATIVE HIGH BAY LANWL-1/4C TRAPEZE CABLE LANWL-03B-50, LANWL-03B-100 TRAPEZE STAND OFF SET LANWL-004 TRAPEZE HEAD 88	I ANHB200W4K HIGH BAY LED 200W 4K	
LANWL-1/4C TRAPEZE CABLE LANWL-03B-50, LANWL-03B-100 TRAPEZE STAND OFF SET LANWL-004 TRAPEZE HEAD 86 86		89
LANWL-03B-50, LANWL-03B-100 TRAPEZE STAND OFF SET LANWL-004 TRAPEZE HEAD 86		
LANWL-004 TRAPEZE HEAD 86	LANHBPCREF HIGH BAY LED 200W 4K	89
	LANHBPCREF HIGH BAY LED 200W 4K LANTJH6-42W, LANTJH6-70W SUSPENDED DECORATIVE HIGH BAY	89 88
LANWL-P01 ELBOW JOINT TRAPEZE CABLE 86	LANHBPCREF HIGH BAY LED 200W 4K LANTJH6-42W, LANTJH6-70W SUSPENDED DECORATIVE HIGH BAY LANWL-1/4C TRAPEZE CABLE	89 88 86
	LANHBPCREF HIGH BAY LED 200W 4K LANTJH6-42W, LANTJH6-70W SUSPENDED DECORATIVE HIGH BAY LANWL-1/4C TRAPEZE CABLE LANWL-03B-50, LANWL-03B-100 TRAPEZE STAND OFF SET	89 88 86 86

Track Lights

Part No. / Product	Pg.
LAN8414-01LEB, LAN8414-01LEWH CIRCUIT TRACK	91
LAN8414-02LEB, LAN8414-02LEWH CIRCUIT TRACK	91
LAN8416-02B, LAN8416-02WH CONNECTOR	91
LAN8416-03B, LAN8416-03WH L-TYPE CONNECTOR	91
LAN8611-311-3K-B, LAN8611-311-3K-WH LED TRACK LIGHT	90
LAN8611-311-4K-B, LAN8611-311-4K-WH LED TRACK LIGHT	90
LANTRACK-1M, LANTRACK-1MBLK CIRCUIT TRACK	90
LANTRACK10W3KWHT, LANTRACK10W3KBLK LED TRACK LIGHT	90
LED Panel Lights	
LANPL20X20-3K, LANPL20X20-4K SMALL SQUARE PANEL LIGHT	93
LANPL30X30-18W SQUARE PANEL LIGHT	93
LANPL30X30-36W SQUARE PANEL LIGHT	93
LANPL30X60-36W RECTANGULAR PANEL LIGHT	93
LANPL60X60-36W SQUARE PANEL LIGHT	94
LANPL60X60-45W SQUARE PANEL LIGHT	94
LANPL60X60-56W SQUARE PANEL LIGHT	94
LANPL120X30-36W RECTANGULAR PANEL LIGHT 36W	94
LANPL120X30-45W RECTANGULAR PANEL LIGHT 45W	95
LANPL120X30-56W RECTANGULAR PANEL LIGHT 56W	95
LANPL120X30-72W RECTANGULAR PANEL LIGHT 72W	95
LANPL120X60-72W RECTANGULAR PANEL LIGHT 72W	95
LANPL180-10W ROUND PANEL LIGHT	92
LANPL300-20W ROUND PANEL LIGHT	92
Slotter Lights	
LAN001CT SQUARE TWO-WAY SINGLE SLOTTER DOWN LIGHT	98
LAN001K-135, LAN001K-170 METAL HALIDE SINGLE SLOTTER	96
LAN001LED-16W, LAN001LED-26W LED SINGLE SLOTTER	96
LAN002CT RECTANGULAR TWO-WAY TWIN SLOTTER DOWN LIGHT	98
LAN002K-235, LAN002K-270 METAL HALIDE DOUBLE SLOTTER	97
LAN002LED-16W, LAN002LED-26W LED DOUBLE SLOTTER	97
LAN003CT RECTANGULAR TWO-WAY TRIPLE SLOTTER DOWN LIGHT	98
LAN003K-335, LAN003K-370 METAL HALIDE TRIPLE SLOTTER	97
LAN003LED-16W, LAN003LED-26W LED TRIPLE SLOTTER	97
LANE3111 SLOTTER DOWN LIGHT GU10	98

Ceiling Fans

Part No. / Product	Pg.
50020,50021 BRISK NO LIGHT	100
50022, 50023 BRISK 2X E27	100
50024 50027 BRISK 25W 3000K	100
50025 50028 BRISK 25W 5000K	100
50070, 50071 WINDY NO LIGHT	101
50072, 50073 WINDY E27	101
50080 50081 VIENTO NO LIGHT	101
50082 50083 VIENTO 2X E27	101

Exterior Lights

CLFA80LDBLK4 LED AREA LIGHT 80W	105
CLFA160LDBLK4 LED AREA LIGHT 160W	106
CLSB60W, CLSB100W LED AREA LIGHT 60W/100W	106
CLSB150W, CLSB200W LED AREA LIGHT 150W/200W	106
CLSB300W LED AREA LIGHT 300W	106
LAN1010-200, LAN1010-250, LAN1010-300, LAN1010-400 POST TOP SPHERE	103
LAN2060BLK, LAN2060STS, LAN2060TI SPIKE SPOT LIGHT	104
LANPOND3040 LED POND LIGHT 5W	102
LANSPIKEAA12V ADJUSTABLE SPIKE LIGHT	103
LEDLINE40045, LEDLINE400110, LEDLINE40025X6 LED WALL WASHING LIGHT BAR	105
SL030FWW, SL030FNW LED SPIKE LIGHT 1W	104
SL040AFWW, SL040AFNW LED SPIKE LIGHT 7W	105
SPIKELEDBLK6W4K, SPIKELEDSIL6W4K SPIKE GARDEN LIGHT 6W	104
UL010RGBW COLOUR CHANGE LED LIGHT	102
UL010WW, UL010NW UNIVERSAL LED LIGHT	102
UL030RGBW COLOUR CHANGE LED LIGHT	103
UL030WW, UL030NW UNIVERSAL LED LIGHT	103
UL345CARGB, UL346CARGB, UL347CARGB LED WALL WASHING LIGHT BAR RGB	105

Bollards

Part No. / Product	Pg
CL1099BBLK204, CL1099BSIL204 DOME TOP LED BOLLARD	109
CL3338 SURFACE MOUNT DOME TOP BOLLARD	109
LAN3333B, LAN3333G POST TOP BOLLARD	109
LANMBL1580 FLAT TOP BOLLARD	108
LANMBL1582 DOME TOP BOLLARD	108
LAN-SLANT3K LED BOLLARD	108
Inground Up-Lights	
GL007A-NW, GL007A-WW LED GROUND LIGHT 10W	111
GL007FROSTEDWW, GL007FROSTEDNW LED GROUND LIGHT 8W	111
GL007RGBW RGBW LED GROUND LIGHT	112
GL008AWW, GL008ANW LED GROUND LIGHT 16W	112
GL008RGBW RGB LED GROUND LIGHT	112
GL009AWW, GL009ANW LED GROUND LIGHT 22W	112
GL016RGBW MINI LED GROUND LIGHT	113
GL016WW, GL016NW MINI LED GROUND LIGHT	113
GL018CWW, GL018CNW MINI LED GROUND LIGHT	113
GL019FWW, GL019FNW MINI LED GROUND LIGHT	113
GL019SQNW, GL019SQWW SQUARE MINI LED GROUND LIGHT 1W	114
GL019SWW, GL019SNW LED SPOT GROUND LIGHT	114
GL021WW, GL021NW LED SLOTTED GROUND LIGHT	114
GL022WW, GL022NW LED SQUARE SLOTTED GROUND LIGHT	114
GL040CARGB INGROUND UPLIGHT RGB	115
GL040WW, GL040NW LED GROUND LIGHT 3W	115
GL041WW, GL041NW LED SQUARE GROUND LIGHT 3W	115
GL050RGBW LED GROUND LIGHT 3W	116
GL050WW, GL050NW LED GROUND LIGHT 3W	115
GL051WW, GL051NW LED SQUARE GROUND LIGHT 3W	116
GL090RGBW LED GROUND LIGHT 12W	116
GL090WW, GL090NW LED GROUND LIGHT 7W	116
LANMICRO-CV3015, LANMICRO-CV5515 MICRO INGROUND UPLIGHT 15 °	110
LANMICRO-CV3040, LANMICRO-CV5540 MICRO INGROUND UPLIGHT 40°	110
LANMINI-3015, LANMINI-5015 MINI INGROUND UPLIGHT 15°	111
LANMINI-3040, LANMINI-5540 MINI INGROUND UPLIGHT 40 °	111
LANTUBE-33, LANTUBE-50, LANTUBE-68 TUBE	117
ML01 LED MINI DECORATIVE LIGHT 1W	117

Flood Lights

Part No. / Product	Pg.
19584, 19585, 19586, 19587 20W LED FLOOD LIGHT	118
FL200FWW, FL200FNW 21W LED DIMMABLE FLOOD LIGHT	119
LAN175TG-30W3K, LAN175TG-30W4K 30W LED FLOOD LIGHT	119
LAN175TG-50W3K, LAN175TG-50W4K 50W LED FLOOD LIGHT	119
LAN175TG-100W3K, LAN175TG-100W4K 100W LED FLOOD LIGHT	119
LANFLASH20WSIL3K, LANFLASH20WSIL4K,	
LANFLASH20WBK3K, LANFLASH20WBK4K 20W LED FLOOD LIGHT	118
S	potLights
SENTRYBLK13W4K, SENTRYSIL13W4K SENTRY SINGLE SPOT LIGHT 4000K	120
SENTRYBLK26W4K, SENTRYSIL26W4K SENTRY TWIN SPOT LIGHT 4000K	120
SENTRYBLK26W4KS, SENTRYSIL26W4KS,	
SENTRYWHT26W4KS SENTRY TWIN SPOT LIGHT WITH SENSOR 4000K	120
Fluorose	
Fluoresce	أحلجات اللحا
	ent Lights
LANCG1501-8, LANCG1501-14,	ent Lights 122
LANCG1501-8, LANCG1501-14, LANCG1501-21, LANCG1501-28, LANCG1501-35 SLIMLINE INTER-CONNECTABLE FLUORESCENT	122
	122
LANCG1501-21, LANCG1501-28, LANCG1501-35 SLIMLINE INTER-CONNECTABLE FLUORESCENT	122
LANCG1501-21, LANCG1501-28, LANCG1501-35 SLIMLINE INTER-CONNECTABLE FLUORESCENT LANCG1611A-8, LANCG1611A-14, LANCG1611A-21,	122
LANCG1501-21, LANCG1501-28, LANCG1501-35 SLIMLINE INTER-CONNECTABLE FLUORESCENT LANCG1611A-8, LANCG1611A-14, LANCG1611A-21, LANCG1611A-28, LANCG1611A-35 SLIMLINE INTER-CONNECTABLE FLUORESCENT	122 122 122
LANCG1501-21, LANCG1501-28, LANCG1501-35 SLIMLINE INTER-CONNECTABLE FLUORESCENT LANCG1611A-8, LANCG1611A-14, LANCG1611A-21, LANCG1611A-28, LANCG1611A-35 SLIMLINE INTER-CONNECTABLE FLUORESCENT LANCLASSIC228 TROFFER	122 122 122 124
LANCG1501-21, LANCG1501-28, LANCG1501-35 SLIMLINE INTER-CONNECTABLE FLUORESCENT LANCG1611A-8, LANCG1611A-14, LANCG1611A-21, LANCG1611A-28, LANCG1611A-35 SLIMLINE INTER-CONNECTABLE FLUORESCENT LANCLASSIC228 TROFFER LANINDIRECT-236 INDIRECT T-BAR	122 122 122 124 123
LANCG1501-21, LANCG1501-28, LANCG1501-35 SLIMLINE INTER-CONNECTABLE FLUORESCENT LANCG1611A-8, LANCG1611A-14, LANCG1611A-21, LANCG1611A-28, LANCG1611A-35 SLIMLINE INTER-CONNECTABLE FLUORESCENT LANCLASSIC228 TROFFER LANINDIRECT-236 INDIRECT T-BAR LANMOD128, LANMOD228 ULB LOUVRED	122 122 122 124 123 123
LANCG1501-21, LANCG1501-28, LANCG1501-35 SLIMLINE INTER-CONNECTABLE FLUORESCENT LANCG1611A-8, LANCG1611A-14, LANCG1611A-21, LANCG1611A-28, LANCG1611A-35 SLIMLINE INTER-CONNECTABLE FLUORESCENT LANCLASSIC228 TROFFER LANINDIRECT-236 INDIRECT T-BAR LANMOD128, LANMOD228 ULB LOUVRED LANPLASTH40WLED4K SURFACE MOUNT LED BATTEN	122 122 122 124 123 123 122 124 124
LANCG1501-21, LANCG1501-28, LANCG1501-35 SLIMLINE INTER-CONNECTABLE FLUORESCENT LANCG1611A-8, LANCG1611A-14, LANCG1611A-21, LANCG1611A-28, LANCG1611A-35 SLIMLINE INTER-CONNECTABLE FLUORESCENT LANCLASSIC228 TROFFER LANINDIRECT-236 INDIRECT T-BAR LANMOD128, LANMOD228 ULB LOUVRED LANPLASTH40WLED4K SURFACE MOUNT LED BATTEN LANRELAX-128, LANRELAX-228 T-BAR TROFFER LANRELAX-214 T-BAR TROFFER LANT-128, LANT-228 K12 DIFFUSED T-BAR TROFFER	122 122 122 124 123 123 122 124
LANCG1501-21, LANCG1501-28, LANCG1501-35 SLIMLINE INTER-CONNECTABLE FLUORESCENT LANCG1611A-8, LANCG1611A-14, LANCG1611A-21, LANCG1611A-28, LANCG1611A-35 SLIMLINE INTER-CONNECTABLE FLUORESCENT LANCLASSIC228 TROFFER LANINDIRECT-236 INDIRECT T-BAR LANMOD128, LANMOD228 ULB LOUVRED LANPLASTH40WLED4K SURFACE MOUNT LED BATTEN LANRELAX-128, LANRELAX-228 T-BAR TROFFER LANRELAX-214 T-BAR TROFFER LANT-128, LANT-228 K12 DIFFUSED T-BAR TROFFER LANTORNADO-114, LANTORNADO-128 TORNADO SURFACE MOUNT	122 122 122 124 123 123 122 124 123 124 122
LANCG1501-21, LANCG1501-28, LANCG1501-35 SLIMLINE INTER-CONNECTABLE FLUORESCENT LANCG1611A-8, LANCG1611A-14, LANCG1611A-21, LANCG1611A-28, LANCG1611A-35 SLIMLINE INTER-CONNECTABLE FLUORESCENT LANCLASSIC228 TROFFER LANINDIRECT-236 INDIRECT T-BAR LANMOD128, LANMOD228 ULB LOUVRED LANPLASTH40WLED4K SURFACE MOUNT LED BATTEN LANRELAX-128, LANRELAX-228 T-BAR TROFFER LANRELAX-214 T-BAR TROFFER LANT-128, LANT-228 K12 DIFFUSED T-BAR TROFFER	122 122 122 124 123 123 122 124 123 124

LED Drivers & Accessories

Part No. / Product	Pg.
20199 LED DRIVER 200W	131
20200 LED DRIVER 15W	130
20201 LED DRIVER 30W	130
20202 LED DRIVER 60W	130
20203 LED DRIVER 100W	131
20204 LED DRIVER 150W	131
50200 REM-200 RF REMOTE CONTROL	132
50201 REM-205 LCD REMOTE CONTROL	133
LAN0007-WH REDUCER RING TO SUIT DOWN LIGHT	132
LAN350MA8W HOUSED LED DRIVER 8W	126
LAN350MA18W HOUSED LED DRIVER 18W	126
LANDC12V-9W LED DRIVER 9W	126
LANFP1.2 FLAT EARTH FLEX & PLUG	132
LANFPREM1 ROUND EARTH FLEX & PLUG	132
LANLEDTUBE20W5K LED TUBE	131
LANLEX18W12VIP67, LANLEX40W12VIP67 LED DRIVER 18W / 40W	127
LCBI014-0700, LCBI015-0350-IP20 LED DRIVER	126
LCI015-0350-IP20, LCI015-0700-IP20 LED DRIVER 15W	127
LCI015-0350-IP67, LCI015-0700-IP67 LED DRIVER 15W	128
LCI030-0700-IP20 LED DRIVER 30W	127
LCI030-0700-IP67 LED DRIVER 30W	129
LCU015-12-IP67, LCU015-24-IP67 LED DRIVER 15W	129
LCU035-12-IP20, LCU035-24-IP20 LED DRIVER 35W	127
LCU035-12-IP67, LCU035-24-IP67 LED DRIVER 35W	129
LCU060-12-IP20, LCU060-24-IP20 LED DRIVER 60W	128
LCU060-12-IP67, LCU060-24-IP67 LED DRIVER 60W	129
LCU0100-12-IP20, LCU0100-24-IP20 LED DRIVER 100W	128
LCU0100-12-IP67, LCU0100-24-IP67 LED DRIVER 100W	130
LCU0150-12-IP20, LCU0150-24-IP20 LED DRIVER 150W	128

Lamps & Components

Pg.
135
135
134
134
134
136
134
135
136
135
136
136



SHINE LED 8W IP54 DOWN LIGHT SHINEWH8W-3K

Our smaller version of the 90mm Shine with 70 to 75mm cut-out and using only 8W of electrcitiy. Achieves 6-star energy rating. 90 degree beam angle. Dimmable on most leading edge and trailing edge dimmers. Emits no UV or IR light. Environmentally friendly and mercury free. Comes with 3 year warranty. 40,000hr lifespan. Available in White. Warm White.









39.5mm

















LAMP TEMP **LUMENS**

COLOURS

PART NO

WHITE



SHINE 13W COLOUR CHANGEABLE DOWN LIGHT SHINEBLKCC13W3K, SHINEBNCC13W3K SHINEMACC13W3K, SHINEWHCC13W3K

Our fixed, colour changeable LED down light achieves 6-star energy rating. Features a slide switch to select from 3 colour options - 3000K, 4000K or 5000K with an output of 760/850/900 lumens. Wide 90 degree beam angle. Dimmable on most leading edge and trailing edge dimmers. Emits no UV or IR light. Environmentally friendly and mercury free. Comes with 3 year warranty. Available in Black, Brushed Nickel, Machined Aluminium and White.



N/A



110mm



38mm







































SHINE LED 13W IP54 DOWN LIGHT SHINEBN13W-3K, SHINEWH13-3K, SHINEWH13W-4K

Fixed LED down light achieves 6-star energy rating. 90 degree beam angle. Dimmable on most leading edge and trailing edge dimmers. Emits no UV or IR light. Environmentally friendly and mercury free. Comes with 3 year warranty. 40,000hr lifespan. Lamp temperatures of 3000K/4000K in 860/960 lumens. Available in Brushed Nickel or White.



















COLOURS PART NO **COLOURS**







PART NO

WHITE









SHINE TUNE DOWN LIGHT SHINETUNEWH13W

Control Colour Temperature and Brightness (Dimming) from your Smart Phone (Wi-Fi) & over the Internet, or by 2.4GHZ Wireless Remote Control. This fixed LED down light achieves 6-star energy rating. Dimmable on most leading edge and trailing edge dimmers. Emits no UV or IR light. Environmentally friendly and mercury free. Comes with 3 year warranty. 40,000hr lifespan.

























LAMP TEMP **LUMENS**







SHINE TILT 13W DOWN LIGHT

SHINETILT13W3K, SHINETILT13W4K, SHINETILTBN13W3K

Adjustable LED down light achieves a 6-star energy rating. 90° beam angle. Dimmable on most leading edge or trailing edge dimmers. Emits no UV or IR light. Environmentally friendly and mercury free. Comes with 3 year warranty. 40,000hr lifespan. Includes external driver. Lamp temperatures of 3000K/4000K in 760/800 lumens. Available in White or Brushed Nickel.

































PART NO

COLOURS

PART NO

BRUSHED NICKEL

WHITE

WHITE



SHINE 2 LED 18W IP44 DOWN LIGHT

SHINE2-18W-3K

Fixed LED down light achieves 6-star energy rating. 90 degree beam angle. Dimmable on most leading edge and trailing edge dimmers. Emits no UV or IR light. Environmentally friendly and mercury free. Comes with 2 year warranty. 40,000hr lifespan. Available in White.



















LAMP TEMP LUMENS **COLOURS**

PART NO

WHITE



SHINE 3 LED 25W COLOUR CHANGEABLE DOWN LIGHT SHINE3WHCC25W

Fixed LED down light achieves 6-star energy rating. 90 degree beam angle. Features a slide switch to select from 3 colour options - 3000K, 4000K or 5000K with an output of 1850/1975/2100 lumens. Dimmable on most leading edge and trailing edge dimmers. Emits no UV or IR light. Environmentally friendly and mercury free. Comes with 2 year warranty. 40,000hr lifespan. Available in White.



























COLOURS

WHITE

PART NO



SHINE 4 LED 35W IP44 DOWN LIGHT

SHINE4WH35W4K

Fixed LED down light achieves 6-star energy rating. 90 degree beam angle. Dimmable on most leading edge and trailing edge dimmers. Emits no UV or IR light. Environmentally friendly and mercury free. Comes with 2 year warranty. 40,000hr lifespan. Available in White.

































PART NO









LUMA LED 13W DOWN LIGHT LUMABN13W3K. LUMAWH13W3K, LUMABN13W4K, LUMAWH13W4K

Fixed LED down light achieves 6-star energy rating. 90 degree beam angle. Dimmable on most leading edge and trailing edge dimmers. Emits no UV or IR light. Environmentally friendly and mercury free. Comes with 3 year warranty. 40,000hr lifespan. Lamp temperatures of 3000K/4000K in 849/889 lumens. Available in Brushed Nickel or White.





















COLOURS

PART NO

COLOURS

PART NO

WHITE

BRUSHED NICKEL

WHITE



LUMA TUNE DOWN LIGHT

LUMATUNEWH13W

Control Colour Temperature and Brightness (Dimming) from your Smart Phone (Wi-Fi) & over the Internet, or by 2.4GHZ Wireless Remote Control. This fixed LED down light achieves 6-star energy rating. Dimmable on most leading edge and trailing edge dimmers. Emits no UV or IR light. Environmentally friendly and mercury free. Comes with 3 year warranty. 40,000hr lifespan.

























LAMP TEMP

LUMENS





WHITE



LUMA LED 13W COLOUR CHANGEABLE DOWN LIGHT LUMABNCC13W, LUMAWHCC13W

Fixed, colour changeable LED down light achieves 6-star energy rating. Features a slide switch to select from 3 colour options- 3000K, 4000K or 6000K with an output of 760/850/900 lumens. With 90 degree beam angle. Dimmable on most leading edge and trailing edge dimmers. Emits no UV or IR light. Environmentally friendly and mercury free. Comes with 3 year warranty. 40,000hr lifespan. Available in Brushed Nickel or White.



















LAMP TEMP LUMENS

COLOURS

PART NO

WHITE



LED BARRIER DOWN LIGHT

BARRIERLEDWH13W3K, BARRIERLEDBC13W3K

Our BARRIER LED downlight has an insulation barrier than runs 10% cooler than a standard IC-F downlight. With an IP44 rating and a 100 degree beam angle, it is perfect for indoor applications. Available in Brushed Chrome or White. In Warm White.



























LAMP TEMP



LUMENS

COLOURS

PART NO



SHIELD LED 8W DOWN LIGHT SHIELDWH8W3K, SHIELDWH8W4K

3000K/4000K Dimmable Down Light Kit. With 2 year replacement warranty, advanced heat sink diffusion, high quality plastic trim and housing, dimmable with trailing edge/universal dimmer and long life energy saving LED technology. IC-F rated. Supplied with 1.0m flex and plug. Available in White. Please note: Brushed Nickel Trim also available.





















COLOURS

PART NO

WHITE

WHITE





SHIELD LED 8W COLOUR CHANGEABLE DOWN LIGHT SHIFI DWHCC8W

Our fixed, energy efficient, colour changeable LED down light. With advanced heat sink diffusion, high quality plastic trim and housing and dimmable on most trailing edge and universal dimmers. Features a slide switch to select from 3 colour options - 3000K, 4000K or 6000K with an output of 700/780/750 lumens. With a wide 100 degree beam angle for great light distribution. Comes with 2 year replacement warranty. IC-F rated. Available in White.



















LAMP TEMP LUMENS **COLOURS** PART NO

WHITE



EXCALIBUR EXCD4010WD

Round recessed LED Down Light with white trim. Available in 4000K with an output of 900 Lumens. Wide 100 degree beam angle, produces an even, bright light distribution. The EXCALIBUR is compatible with most trailing edge and universal dimmers. Emits no UV or IR light. Environmentally friendly and mercury free. 35,000hr lifespan. Available in White.



























COLOURS



WHITE



FLUX FIXED LED DOWN LIGHT FLUXMA15W3K, FLUXWH15W3K

Fixed LED down light achieves 6-star energy rating. 90 degree beam angle. Dimmable on most leading edge and trailing edge dimmers. Emits no UV or IR light. Environmentally friendly and mercury free. Comes with 3 year warranty. 40,000hr lifespan. Available in Aluminium or White.































LED COB 13W IP44 DOWN LIGHT LANCOBDL13W3K

13W LED COB Downlight with reflector with clear lens and high power Chip. With a short heatsink suitable for all kinds of installation. Aluminium profile provides excellent thermal dissipation. Complete with driver. IP44 rated. Dimmable. Suitable for commercial and residential applications like office, supermarket, shop, school, hotel, restaurant, workshop, warehouses etc. Available in White. Warm White.





















LAMP TEMP

LUMENS COLOURS PART NO

WHITE



LED HALO 10W DOWN LIGHT HALO10W3K

LED adjustable down light achieves up to 70% energy saving compared to halogen lamp with a long lifetime of 40,000 hour lifespan. With a 60 degree beam angle and 15 degree tilt, the HALO is perfect for general lighting applications such as hotels, offices, shops etc. Also can be widely used for public areas such as stairways and reception areas. Available in Warm White.





110mm



67mm




















WHITE



LED HALO 13W DOWN LIGHT HAL013W3K

LED adjustable down light achieves up to 70% energy saving compared to halogen lamp with a long lifetime of 40,000 hour lifespan. With a 60 degree beam angle and 15 degree tilt, the HALO is perfect for general lighting applications such as hotels, offices, shops etc. Also can be widely used for public areas such as stairways and reception areas. Available in Warm White.



















LAMP TEMP LUMENS

COLOURS

PART NO



LED MINI DOWN LIGHT LANCAB3WDC-CW. LANCAB3WDC-WW

Round recessed fixed LED cabinet light. Perfect for small display cases, shelf lighting, showcase lighting, merchandising and bars. 12V DC driver required P.O.A. Refer to our LED Drivers section. Parallel wired. Available in Cool White or Warm White.

























LAMP TEMP **LUMENS**







COLOURS









PART NO



LED MINI DOWN LIGHT LANPUK3WDC-CW, LANPUK3WDC-WW

Round recessed adjustable LED cabinet light. Perfect for small display cases, shelf lighting, showcase lighting, merchandising and bars. 12V DC driver required P.O.A. Refer to our LED Drivers section. Parallel wired. Available in Cool White or Warm White.



















LAMP TEMP LUMENS **COLOURS** PART NO

_ANPUK3WDC-WV Warm White



LED MINI DOWN LIGHT LANLEDLYTE-3K, LANLEDLYTE-4K

This flush-mounted mini LED adds the touch of detail that brings a room to life. It has a wide beam angle of 110° to give a subtle, yet atmospheric accent of light. Install recessed within a cabinet or shelving, or in an alcove to show objects or features at their best.



































PART NO



LED IP RATED FLOOD/THREADED MINI DOWN LIGHT LEDLYTEIP, LEDLYTEIPT

With its IP65 rating and fully waterproof housing, this mini LED can be used to bring those subtle accents of light to kitchens, bathrooms, or external applications. Available in flood in 6 ambient colours. Alternatively, use the threaded version when installing into panels or tiles to secure the unit. Available in Neutral White or Blue.





















LAMP TEMP

LEDLYTEIPT Threaded



LED MINI DOWN LIGHT LEDLYTESURFACEWW. **LEDLYTESURFACENW**

This surface mounted mini light is a simple and cost-effective option if recessing is not possible. This unit gives you the best of the LED LYTE – 110° beam angle, and low-energy 1W power consumption – in a stylish 20mm \times 60mm surface-mounted casing. Available in Warm White and Neutral White.

















1W













LAMP TEMP LUMENS COLOURS PART NO











LED ASTRA CABINET LIGHT 21280, 21281, 21282, 21283

The Astra features a high output 3W COB LED to offer superior performance and light over the working area whilst only consuming a total 3.6W of energy. 3000K/5000K with an output of 200/205 lumens. Recessed or surface mounting options available. Non-dimmable. Requires 12V DC Driver. In White or Warm White Light. Available in Silver or White finish.



















COLOURS PART NO **COLOURS** PART NO

WHITE

WHITE



SCOOP 13W LED DOWN LIGHT LANSCOOP-13W-3K-WHT

LED Down Light with satin white finished frame and glass diffuser. Complete with lamp & electronic control gear. Added benefits of up to 45° tilt. Dimmable. In Warm White.



































SCOOP 25W LED DOWN LIGHT LANSCOOP-25W-4K-WHT

LED Down Light with satin white finished frame and glass diffuser. Complete with lamp & electronic control gear. Added benefits of up to 45° tilt. Non-dimmable. In Neutral White.

























LAMP TEMP

LUMENS

IP20

COLOURS

PART NO



ROUND RECESSED COMMERCIAL LED DOWN LIGHT LANE3F-07S-30K-D, LANE3F-07S-30K-ND

Round recessed Commercial 8.5W Down Light available in dimmable and

non-dimmable.



























LAMP TEMP **LUMENS**

COLOURS

PART NO

WHITE

WHITE



ROUND RECESSED COMMERCIAL LED DOWN LIGHT LANE3F-07S-40K-D, LANE3F-07S-40K-ND

Round recessed Commercial 8.5W Down Light available in dimmable and non-dimmable.





















LAMP TEMP LUMENS **COLOURS** PART NO

WHITE

WHITE





LED DOWN LIGHT 3000K LANE3R-07S-3K-D, LANE3R-07S-3K-ND

Round recessed Commercial 8.5W Down Light available in dimmable and non-dimmable.























LAMP TEMP LUMENS

COLOURS

PART NO

WHITE



LED DOWN LIGHT 4000K LANE3R-07S-4K-D. LANE3R-07S-4K-ND

Round recessed Commercial 8.5W Down Light available in dimmable and non-dimmable.



















LAMP TEMP LUMENS COLOURS PART NO

WHITE



LANE4D DOWN LIGHT 4000K

LANE4D-10T-4K-D, LANE4D-10T-4K-ND

Round recessed Commercial 13W Down Light available in dimmable and non-dimmable.



















LAMP TEMP LUMENS COLOURS PART NO

WHITE

ANE4D-10T-4K-D

WHITE



LANE4D DOWN LIGHT 3000K

LANE4D-10T-3K-D, LANE4D-10T-3K-ND

Round recessed Commercial 13W Down Light available in dimmable and non-dimmable.























LAMP TEMP **LUMENS COLOURS** PART NO

WHITE

WHITE



ROUND RECESSED LED COMMERCIAL DOWN LIGHT 3000K LANE4F-13S-3K-D. LANE4F-13S-3K-ND

Round recessed Commercial 15W Down Light available in dimmable and non-dimmable.



















LAMP TEMP LUMENS **COLOURS** PART NO

WHITE



ROUND RECESSED LED COMMERCIAL DOWN LIGHT 4000K LANE4F-13S-4K-D, LANE4F-13S-4K-ND

Round recessed Commercial 15W Down Light available in dimmable and non-dimmable.























LAMP TEMP **LUMENS**

WHITE

COLOURS

WHITE

PART NO



ROUND RECESSED LED COMMERCIAL DOWN LIGHT 4000K LANE4R-13S-40K-D, LANE4R-13S-40K-ND

Round recessed Commercial 15W Down Light available in dimmable and non-dimmable.





147mm

















LAMP TEMP **LUMENS**

COLOURS



PART NO

WHITE



ROUND RECESSED LED COMMERCIAL DOWN LIGHT 3000K LANE4R-13S-30K-D, LANE4R-13S-30K-ND

Round recessed Commercial 15W Down Light available in dimmable and non-dimmable.























LAMP TEMP

LUMENS

WHITE

WHITE





COMMERCIAL LED DOWN LIGHT 3000K

LANE6F-20S-30K-D, LANE6F-20S-30K-ND

Round recessed Commercial 22W Down Light available in dimmable and non-dimmable.

































COLOURS PART NO

WHITE



COMMERCIAL LED DOWN LIGHT 4000K

LANE6F-20S-40K-D, LANE6F-20S-40K-ND

Round recessed Commercial 22W Down Light available in dimmable and non-dimmable.























LAMP TEMP

WHITE

WHITE



COMMERCIAL LED DOWN LIGHT 3000K

LANE6R-20S-30K-D, LANE6R-20S-30K-ND

Round recessed Commercial 22W Down Light available in dimmable and non-dimmable.















LUMENS

COLOURS PART NO

LUMENS

IP40

WHITE

COLOURS

PART NO

LAMP TEMP

WHITE



COMMERCIAL LED DOWN LIGHT 4000K

LANE6R-20S-40K-D, LANE6R-20S-40K-ND

Round recessed Commercial 22W Down Light available in dimmable and non-dimmable.















LED











WHITE

WHITE



COMMERCIAL LED DOWN LIGHT 26W 3000K

LANE8D-20T-30K-D, LANE8D-20T-30K-ND

Round recessed Commercial 26W Down Light available in dimmable and non-dimmable.



























LAMP TEMP **LUMENS**

COLOURS



WHITE

PART NO



COMMERCIAL LED DOWN LIGHT 26W 4000K

LANE8D-20T-40K-D, LANE8D-20T-40K-ND

Round recessed Commercial 26W Down Light available in dimmable and non-dimmable.











PART NO















LAMP TEMP **LUMENS**

WHITE

COLOURS

WHITE





COMMERCIAL LED DOWN LIGHT 38W 3000K

LANE8D-30T-30K-D, LANE8D-30T-30K-ND

Round recessed Commercial 38W Down Light available in dimmable and non-dimmable.



















LAMP TEMP **LUMENS COLOURS**

WHITE

PART NO

WHITE



COMMERCIAL LED DOWN LIGHT 38W 4000K

LANE8D-30T-40K-D, LANE8D-30T-40K-ND

Round recessed Commercial 38W Down Light available in dimmable and non-dimmable.





























WHITE







PART NO







COMMERCIAL LED DOWN LIGHT 52W

LANE8D-40T-30K-ND, LANE8D-40T-40K-ND

Round recessed Commercial 52W Down Light available in dimmable and non-dimmable.































COLOURS









COMMERCIAL LED DOWN LIGHT 22W 3000K

LANE8F-20S-30K-ND, LANE8F-20S-30K-D

Round recessed Commercial 22W Down Light available in dimmable and non-dimmable.



























LAMP TEMP LUMENS

WHITE

COLOURS

PART NO





COMMERCIAL LED DOWN LIGHT 22W 4000K

LANE8F-20S-40K-ND, LANE8F-20S-40K-D

Round recessed Commercial 22W Down Light available in dimmable and non-dimmable.



















LAMP TEMP LUMENS **COLOURS** PART NO

WHITE

WHITE



LANE8R DOWN LIGHT 22W 3000K

LANE8R-20S-30K-ND, LANE8R-20S-30K-D

Round recessed Commercial 22W Down Light available in dimmable and non-dimmable.





230mm



102mm 240V







N/A





205mm



LAMP TEMP LUMENS COLOURS PART NO

WHITE

WHITE



LANE8R DOWN LIGHT 22W 3000K

LANE8R-20S-40K-ND, LANE8R-20S-40K-D

Round recessed Commercial 22W Down Light available in dimmable and non-dimmable.





230mm

















LAMP TEMP **LUMENS**

COLOURS

WHITE

PART NO



COMMERCIAL LED DOWN LIGHT 35W 3000K

LANE8R-30S-30K-ND, LANE8R-30S-30K-D

Round recessed Commercial 35W Down Light available in dimmable and non-dimmable.

























COLOURS

LAMP TEMP **LUMENS**

WHITE

WHITE



PART NO



LANE8R DOWN LIGHT 35W 3000K

LANE8R-30S-30K-ND, LANE8R-30S-30K-D

Round recessed Commercial 35W Down Light available in dimmable and non-dimmable.





















LAMP TEMP **LUMENS COLOURS** PART NO

WHITE

WHITE



COMMERCIAL LED DOWN LIGHT 35W 4000K

LANE8R-30S-40K-ND, LANE8R-30S-40K-D

Round recessed Commercial 35W Down Light available in dimmable and non-dimmable.

























LAMP TEMP **LUMENS**

COLOURS

PART NO

WHITE

WHITE



LANE8R DOWN LIGHT 35W 4000K

LANE8R-30S-40K-ND, LANE8R-30S-40K-D

Round recessed Commercial 35W Down Light available in dimmable and non-dimmable.



N/A













N/A















PART NO

WHITE



EVOLVE 50 LANEVOLVE50-3K, LANEVOLVE50-4K

Premium LED light engine to suit an array of mounting rings, take your pick! Includes Dimmable LED Driver.



CITIZEN

LAMP TEMP LUMENS COLOURS PART NO





MOUNTING RING TO SUIT EVOLVE 50 IP20 LANA5W

Recessed and adjustable mounting ring for Evolve 50 LED light engine.




WHITE



MOUNTING RING TO SUIT EVOLVE 50 IP44 LANF4W

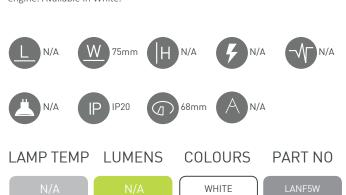
Recessed , fixed and IP44 adjustable mounting ring for Evolve 50 LED light engine. Available in White.





MOUNTING RING TO SUIT EVOLVE 50 LANF5W

Recessed , fixed and IP20 adjustable mounting ring for Evolve 50 LED light engine. Available in White.





MOUNTING RING TO SUIT EVOLVE 50 LANR1W

Recessed, fixed mounting ring for Evolve 50 LED light engine. The deeply recessed lamp positioning of this mounting ring gives the down light low glare and high visual comfort. Available in White.





100mm



















LUMENS LAMP TEMP

COLOURS

WHITE

PART NO



LED ROUND DOWN LIGHT DL108SIL163, DL108WHT163, DL108SIL164, DL108WHT164

LED round downlight with tempered frost glass and aluminium sealed body. IP65 rated. 3000K/4000K with an output of 1300/1400 lumens. Complete with integral driver. Available in Silver or White.




















COLOURS **COLOURS** PART NO PART NO

WHITE





METAL HALIDE G12 DOWN LIGHT LAN10041

Round recessed HID down light with glass cover. Complete with lamp & electronic control gear.













PART NO













LAMP TEMP LUMENS

COLOURS

WHITE



METAL HALIDE G12 DOWN LIGHT LAN10057

Round recessed adjustable down light. Complete with lamp & electronic control gear.























LAMP TEMP **LUMENS COLOURS** PART NO

WHITE



SQUARE TILT DOWN LIGHT

LAN3115A, LAN3115SS

Square recessed centre tilt down light. Various down light kits available P.O.A. Available in Aluminium or Stainless Steel.





























SQUARE LOW GLARE DOWN LIGHT

LAN3117A, LAN3117SS

Square recessed fixed low glare down light. Various down light kits available P.O.A. Available in Aluminium or Stainless Steel.



























PART NO

COLOURS

PART NO

COLOURS



COLOURS



ROUND TILT DOWN LIGHT

LAN3116A, LAN3116SS

Round recessed centre tilt down light. Various down light kits available P.O.A. Available in Aluminium or Stainless Steel.























COLOURS

PART NO

COLOURS

PART NO



SQUARE CENTRE TILT DOWN LIGHT

LAN4117A, LAN4117SS

Square recessed centre tilt down light. Various down light kits available P.O.A. Available in Aluminium or Stainless Steel.























COLOURS

PART NO

COLOURS

PART NO



ROUND LOW GLARE DOWN LIGHT

LAN3118A, LAN3118SS

Round recessed fixed low glare down light. Various down light kits available P.O.A. Available in Aluminium or Stainless Steel.









IP20





















COLOURS

PART NO

COLOURS

PART NO



ROUND CENTRE TILT DOWN LIGHT

LAN4116SS, LAN4116A

Round recessed centre tilt down light. Various down light kits available P.O.A. Available in Aluminium or Stainless Steel.





















90mm







COLOURS

PART NO

COLOURS



QUICK RELEASE DOWN LIGHT

LAN332SC, LAN332WH

Square recessed fixed quick release down light. Various down light kits available P.O.A. Available in Satin Chrome or White.



















COLOURS

PART NO

COLOURS

PART NO

WHITE



SQUARE 2-WAY TILT DOWN LIGHT

LAN344SC, LAN344WH

Square recessed 2-way centre tilt down light. Various down light kits available P.O.A. Available in Satin Chrome or White.



















COLOURS

PART NO

COLOURS

PART NO

WHITE



ROUND ADJUSTABLE DOWN LIGHT

LAN340SC

Round recessed adjustable down light with plaster protect mounting bracket and paint guard removable trim. Various down light kits available P.O.A. Available in Satin Chrome.



























SQUARE ADJUSTABLE DOWN LIGHT

LAN338

Square recessed adjustable down light with plaster protect mounting bracket and paint guard removable trim. Various down light kits available P.O.A. Available in Satin Chrome.



























LAMP TEMP LUMENS

COLOURS



SQUARE QUICK RELEASE DOWN LIGHT

LAN336SC, LAN336WH

Square recessed adjustable quick release down light. Various down light kits available P.O.A. Available in Satin Chrome or White.





















COLOURS

PART NO

COLOURS

PART NO

WHITE



ROUND ADJUSTABLE GOOSENECK GIMBLE

LAN348

Round recessed gooseneck 90 x 360 degree adjustable gimble. Various down light kits available P.O.A. Available in White.













35W













LAMP TEMP **LUMENS COLOURS** PART NO

WHITE



ROUND 2-WAY TILT DOWN LIGHT

LAN343SC, LAN343WH

Round recessed 2-way centre tilt down light. Various down light kits available P.O.A. Available in Satin Chrome or White.

























PART NO



PART NO

WHITE

COLOURS



IP54 SEALED DOWN LIGHT

LAN494SS, LAN494WH

Round fixed recessed sealed down light with tempered glass. Various down light kits available. Available in Stainless Steel or White.





















PART NO

COLOURS

PART NO



ADJUSTABLE QUICK RELEASE DOWN LIGHT

LAN5013SS, LAN5013WH, LAN5013CH

Round recessed adjustable quick release down light. Various down light kits available P.O.A. Available in Satin Silver, White or Chrome.





















PART NO **COLOURS COLOURS**

WHITE

PART NO



ROUND FIXED QUICK RELEASE DOWN LIGHT

LAN5008-WHT, LAN5008-SCH

Round recessed fixed quick release down light. Various down light kits available P.O.A. Available in White or Satin Chrome.




















LAMP TEMP LUMENS

WHITE

COLOURS





ROUND QUICK RELEASE DOWN LIGHT

LANE5008SC, LANE5008WH

Round recessed fixed quick release down light. Available in Satin Chrome or White.





















COLOURS









PART NO



ROUND TWO-WAY TILT DOWN LIGHT

LANE5009SC, LANE5009WH

Round recessed 2-way centre tilt quick release down light. Available in Satin Chrome or White.



















LAMP TEMP **LUMENS COLOURS** PART NO

WHITE



SMALL ROUND SIDE ENTRY DOWN LIGHT

LANCFL4S, LANCFL4W

Small round recessed side entry down light complete with mini spiral lamp. Available in Silver or White.























PART NO LAMP TEMP LUMENS **COLOURS**











LARGE ROUND SIDE ENTRY DOWN LIGHT

LANCFL6S, LANCFL6W

Large round recessed side entry down light complete with mini spiral lamp. Available in Silver or White.























LAMP TEMP LUMENS **COLOURS**





PART NO

WHITE



E27 RECESSED DOWN LIGHT LAN1113-SIL, LAN1113-WH

Round recessed E27 down light with powder coated trim.



LAMP TEMP LUMENS COLOURS PART NO

N/A N/A









ROUND PLC DOWN LIGHT RECESSED LAN8020

Round recessed down light complete with electronic control gear, cross blade louvre & lamps. Available in White.







SQUARE PLC DOWN LIGHT RECESSED LAN8021

Square recessed down light complete with electronic control gear, clear glass & lamps. Available in White.



WHITE



ROUND PLC DOWN LIGHT RECESSED LAN8014-3K, LAN8014-4K

Round recessed shop light with clear glass. Complete with lamp & electronic control gear. Available in 3000K Silver or 4000K White.







SQUARE PLC DOWN LIGHT RECESSED

LAN8031

Square recessed down light complete with electronic control gear, clear glass & lamps. Available in White.

















COLOURS

PART NO

COLOURS

PART NO

WHITE



ROUND PLC DOWN LIGHT RECESSED

LAN10029-118, LAN10029-218, LAN10029-126, LAN10029-226

Round recessed facetted reflector down light complete with electronic control gear, IP44 clear glass & lamps. Remote and dimmable Ballast options available P.O.A.



















COLOURS

PART NO

COLOURS

PART NO

WHITE

WHITE

WHITE

WHITE



ROUND METAL HALIDE SHOP LIGHT LAN70

Round recessed shop light with clear glass. Complete with lamp & electronic gear control. Available in White.























WHITE

PART NO



RECTANGULAR METAL HALIDE SHOP LIGHT LAN70C

Rectangular recessed shop light with clear glass. Complete with lamp & electronic gear control. Available in White.

























LAMP TEMP LUMENS

COLOURS PART NO

WHITE



SQUARE METAL HALIDE RECESSED DOWN LIGHT

LAN8876-70W-3K-WHT, LAN8876-70W-4K-WHT

Square recessed down light with clear glass. Complete with lamp & electronic control gear. Available in White.



N/A


LAMP TEMP LUMENS COLOURS PART NO





RECTANGULAR METAL HALIDE SHOP LIGHT LAN150C

Rectangular recessed shop light with clear glass. Complete with lamp & electronic gear control. Available in White.





ROUND METAL HALIDE SHOP LIGHT LAN150

Round recessed shop light with clear glass. Complete with lamp and electronic gear control. Available in White.



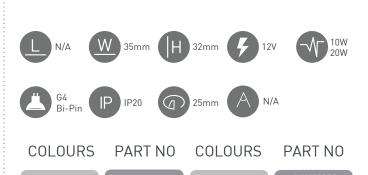
LAMP TEMP LUMENS COLOURS PART NO





ROUND STARLIGHT LAN883SC

Round recessed fixed starlight. Complete with 10 or 20W lamp. Available in Satin Chrome.





SQUARE STARLIGHT LAN884-20W-SCH

Square recessed fixed starlight complete with 20W lamp. Available in Satin Chrome.



























LAMP TEMP LUMENS

COLOURS

PART NO

LAN884-20W-SCH







LED ALYSIA OYSTER 15W LANALYSIA330LED

Round LED Ceiling Mounted Oyster available in 3000K with an output of 900 Lumens. Made from opal PMMA and brushed aluminium. 30,000 hour lifespan.























LAMP TEMP LUMENS **COLOURS** PART NO





LED ASTRA OYSTER LANASTRA300-LED24W

Round LED Ceiling Mounted Oyster available in 3000K. Made from opal PMMA and aluminium. 30,000 hour lifespan.



















COLOURS LAMP TEMP LUMENS PART NO



LED CEILING MOUNTED OYSTER

LAN2400-350LED-20W-3K

Round LED Ceiling Mounted Oyster. Made from opal PMMA. Complete with lamp.





















LAMP TEMP

LUMENS

COLOURS

PART NO

N/A



ALABASTER OYSTER

LAN2151, LAN2152, LAN2153

Round surface mount alabaster swirl glass oyster. Circular fluorescent conversion available P.O.A. Satin Chrome Clip.



300mm 400mm 500mm



1x 20W

2x 20W 3x 20W







COLOURS PART NO

COLOURS

300mm 1x 20W

PART NO

500mm 3x 20W



SLIMLINE OPAL FLUORESCENT OYSTER

LAN2400-22, LAN2400-32, LAN2400-40

Round surface mount acrylic opal diffused oyster.























PART NO

COLOURS

PART NO













SPIKE CLIP OYSTER LAN4300LED, LAN4400LED

Round LED Ceiling Mounted Oyster available in 3000K with an output of 1200 Lumens 12W and 2000 Lumens 20W. Mains Dimmable LED Driver. Available in Satin Chrome clip with Frosted Glass.























COLOURS

PART NO

COLOURS

PART NO



SPIKE CLIP OYSTER LAN4300, LAN4400, LAN4500

Round surface mount matt frost glass spike clip glass oyster. Circular fluorescent conversion available P.O.A. Satin Chrome Clip.



















COLOURS PART NO **COLOURS** PART NO



SQUARE SURFACE MOUNT SPIKE CLIP WALL LIGHT LAN7471, LAN7472

Square surface mount matt frost glass spike clip glass oyster. PLC conversion available P.O.A. Available in Satin Chrome.

























PART NO

COLOURS









SQUARE LED OYSTER 20W 3000K

LAN2500-350

Square LED ceiling mounted oyster. Made from opal PMMA. Complete with lamp.









































ECLIPSE LED 12W 0YSTER

LAN-ECLIPSE12W-3K-D, LAN-ECLIPSE12W-4K-D

Ultra Slim Round LED Ceiling Mounted Oyster. Made from opal PMMA and polycarbonate. IP54 for indoor or outdoor covered areas. 40,000hr lifespan. Up to 70% energy cost savings. Emits no UV or IR light. Dimmable. Available in White.























LAMP TEMP **LUMENS**

COLOURS

PART NO

WHITE









ECLIPSE LED 18W OYSTER

LAN-ECLIPSE18W-3K-D, LAN-ECLIPSE18W-4K-D

Ultra Slim Round LED Ceiling Mounted Oyster. Made from opal PMMA and polycarbonate. IP54 for indoor or outdoor covered areas. 40,000hr lifespan. Up to 70% energy cost savings. Emits no UV or IR light. Dimmable. Available in White.

























LAMP TEMP **LUMENS COLOURS** PART NO

WHITE

AN-ECLIPSE18W

WHITE



ECLIPSE LED 25W OYSTER

LAN-ECLIPSE25W-3K-D, LAN-ECLIPSE25W-4K-D

Ultra Slim Round LED Ceiling Mounted Oyster. Made from opal PMMA and polycarbonate. IP54 for indoor or outdoor covered areas. 40,000hr lifespan. Up to 70% energy cost savings. Emits no UV or IR light. Dimmable. Available in White.

















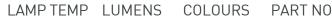






















ECLIPSE LED 18W COLOUR CHANGEABLE OYSTER

LAN-ECLIPSE18WCC

Ultra Slim Round LED Ceiling Mounted Oyster. Made from opal PMMA and polycarbonate. IP54 for indoor or outdoor covered areas. Dimmable and colour changeable from Warm White to Cool White. Emits no UV or IR light. Available in White.





















LAMP TEMP **LUMENS** **COLOURS**

PART NO

WHITE

LAN-ECLIPSE18W-CC



ECLIPSE LED 25W COLOUR CHANGEABLE OYSTER LAN-ECLIPSE25WCC

Ultra Slim Round LED Ceiling Mounted Oyster. Made from opal PMMA and polycarbonate. IP54 for indoor or outdoor covered areas. Dimmable and colour changeable from Warm White to Cool Emits no UV or IR light. White. Available in White.



















LAMP TEMP LUMENS COLOURS

WHITE

PART NO



ROUND SURFACE MOUNTED OYSTER LAN4380

Round surface mount slim trim frost glass Oyster. Satin Chrome Trim.



















LAMP TEMP LUMENS **COLOURS**

PART NO



PRISAYA LED OYSTER LAN6930-12WLED

Round LED Ceiling Mounted Oyster available in 3000K with an output of 1200 Lumens. Mains Dimmable LED Driver. Available in Satin Chrome with Frosted Glass.















LAMP TEMP









LUMENS COLOURS PART NO







PRISAYA OYSTER LAN6930-E27, LAN6940-E27

Round Ceiling Mounted Oyster with E27 lamp holder. Available in Satin Chrome with Frosted Glass.







































PRISAYA LED OYSTER LAN6940-20WLED

Round LED Ceiling Mounted Oyster available in 3000K with an output of 2000 $\,$ Lumens. Mains Dimmable LED Driver. Available in Satin Chrome with Frosted Glass.



















LAMP TEMP LUMENS

COLOURS

PART NO



PRISAYA OYSTER

LAN6940-2XE27

Round Ceiling Mounted Oyster with 2x E27 lamp holder. Available in Satin Chrome with Frosted Glass.
























LAMP TEMP LUMENS

COLOURS







SURFACE MOUNTED LED LOW PROFILE OYSTER LAN-SLICE150, LAN-SLICE170

Surface mounted, low-profile Oyster made from aluminium. The highly efficient lens diffuses light evenly, achieving a 90° beam angle. 30,000/40,000 hour lifespan. Available in White.























LAMP TEMP **LUMENS**

WHITE

COLOURS PART NO



LED SURFACE MOUNTED 15W IP54 DOWN LIGHT LANCOBSMWH15W3K, LANCOBSMWH15W4K

15W Surface Mounted Ceiling Light with COB LED chip and clear lens. Aluminium profile provides excellent thermal dissipation. Complete with isolated driver. IP54 rated. Dimmable. Suitable for commercial and residential applications like office, supermarket, shop, school, hotel, restaurant, workshop, warehouses etc. Available in White. Warm White or Neutral White.

















LAMP TEMP LUMENS **COLOURS** PART NO

WHITE

WHITE



SQUARE FLUORESCENT

GE241022, GE241040

T5 Fluorescent Square Ceiling Light. Matt opal acrylic diffuser with steel back plate, aluminium trim and electronic ballast. Side screws for lamp replacement. Available in Silver.






























SURFACE MOUNT PLC DOWN LIGHT LANTUBUSPR02-18, LANTUBUSPR02-26

Surface mounted facetted reflector down light complete with integral electronic gear & lamps. Available in White.





























WHITE

LANTURBUS-PR02-26



ELITE SURFACE MOUNTED CEILING LIGHT 19410, 19411

Round body exterior ceiling-mounted direct-light suitable for alfresco entertaining, BBQ areas etc. Constructed from Pure 6063 Grade Aluminium, and completed with a Natural Clear Anodised Finish. Available with a highperformance 6W GU10 replaceable lamp (dimmable*) or without.

























LAMP TEMP LUMENS COLOURS PART NO





ROUND CEILING LIGHT LANMC2000BLK

Surface mounted ceiling light. Constructed in aluminium and powdercoated to ensure high corrision & UV resistance. Waterproof silicone seal gasket and 4mm thick toughened glass diffuser. Complete with meanwell driver. Available in Black.



















CRFF







LAMP TEMP









BLACK



ALPHA SURFACE MOUNTED CEILING LIGHT

19413, 19414

Square body exterior ceiling-mounted direct-light. Constructed from Pure 6063 Grade Aluminium and completed with a Natural Clear Anodised Finish. Ideal for coastal areas. Comes complete with a high-performance 6W GU10 replaceable lamp (dimmable*) or without. Available in Silver.



























LAMP TEMP

LUMENS



SURFACE MOUNTED CANOPY LIGHT SBN961LED

Surface mounted canopy light with prismatic diffuser and stainless steel construction. With integral control gear. Supplied with lamp. Available in White.

























COLOURS

PART NO

LAMP TEMP

LUMENS

WHITE



SURFACE MOUNTED CANOPY LIGHT

SBN961250. SBN961400

Surface mounted canopy light with prismatic diffuser and stainless steel construction. With integral control gear. Available in White.




WHITE



SURFACE MOUNTED LED CANOPY LIGHT SBN961150SM


150W surface mounted LED canopy light with aluminium alloy housing and meanwell driver. 3 year replacement warranty. Available in White.





RECESSED LED CANOPY LIGHT SBN961150REC


150W recessed LED canopy light with aluminium alloy housing and meanwell driver. 3 year replacement warranty. Available in White.





SURFACE MOUNTED CANOPY LIGHT FA150HSJ

Surface mounted canopy light with prismatic diffuser and heavy duty die cast aluminium body. With integral control gear. Supplied with lamp. Available in Black, Silver or White.





SURFACE MOUNT LED BATTEN

LANPLASTH40WLED4K

Our LED batten is suitable for a wide range of applications including garages, workshops and task areas where a high-output, natural white, surface mounted fitting is required. Made with extruded opal polycarbonate diffuser with UV protection and powdercoated steel housing. Available in White.









SLIMLINE LED DIFFUSED INTERLINKABLE LANCG8WLED4K, LANCG12WLED4K, LANCG18WLED4K, LANCG25WLED4K

Linkable tube LED with built-in driver. Achieves high lighting performance and good heat dissipation. Comes complete with 3 pins, 2pcs screws and clips.







BLADE SLIMLINE LED SURFACE MOUNT

LANBLADE

A slimline surface mounted fitting that is both modern and practical for those areas needing that little extra light i.e the kitchen, the study etc. Allows for easy installation in no time at all. Non-dimmable. 2 year replacement warranty. In Warm White (3100 lumens) or Neutral White (3200 lumens). Available in White







SQUARE WALL LIGHT LANGS-033

Square recessed wall light with ribbed reflector complete with mounting box. Available in Aluminium.



LAMP TEMP LUMENS COLOURS PART NO

N/A N/A ALUMINIUM LANGS-033



LED EXTERNAL WALL LIGHT LANLADDER150S

The cover frame and lamp body are made of die-casted aluminium alloy; the surface is treated by two processes of electro casting dusting. The lens is equipped with sandblasted, fully-toughened glass. Silica gel waterproof gaskets which are resistant to high temperatures are installed around the glass and under the cover. Supplied with canister.



LAMP TEMP LUMENS COLOURS PART NO

3000K N/A GREY LANLADDER15



LED EXTERNAL WALL LIGHT LANLADDER100S

The cover frame and lamp body are made of die-casted aluminium alloy; the surface is treated by two processes of electro casting dusting. The lens is equipped with sandblasted, fully-toughened glass. Silica gel waterproof gaskets which are resistant to high temperatures are installed around the glass and under the cover. Supplied with canister.



LAMP TEMP LUMENS COLOURS PART NO

3000K N/A GREY LANLADDER100S



LED WALL LIGHT GL034ANW, GL034AWW

Made from marine grade stainless steel and aluminium, durable and suitable for both indoor and outdoor use. Ideal for being used either as a wall light to highlight steps and walk ways or a ground light to highlight walls and paths.



LAMP TEMP LUMENS COLOURS PART NO

3000K N/A STAINLESS STEEL GL034ANW Neutral White

4000K N/A STAINLESS GL034AWW Warm White



LED STEP LIGHT WL050WW, WL050NW

Square recessed LED wall light with ribbed reflector and 35° wide beam angle, which allows ample room between each fitting. Lights hall ways, stairs and lobbies directing light towards the floor. Available in Warm White, Neutral White or Blue. Made from Aluminium.



















LAMP TEMP **LUMENS**

COLOURS

PART NO



WALL BOX WL050WB

Wall box for use with WL050 wall light. Steel construction.



















LAMP TEMP **LUMENS COLOURS** PART NO



ROUND STEP LIGHT LANSTEPRD3W3K

The lamp body is made of pure aluminium and is shaped by CNC machines. The surface is varnished after brushing. Light washes the surface at an angle, providing the perfect amount of light for a stair or hallway. Requires 700mA Driver - Series Wired. Supplied with canister.





























COLOURS



PART NO



SQUARE STEP LIGHT LANSTEPSQ3W3K

The lamp body is made of pure aluminium and is shaped by CNC machines. The surface is varnished after brushing. Light washes the surface at an angle, providing the perfect amount of light for a stair or hallway. Requires 700mA Driver - Series Wired. Supplied with canister.



69mm































PART NO









SLIM ROUND LED STEP LIGHT LAN-SLIM3K-ROUND

Round recessed LED step light which emits light two ways, up and down or left and right depending on which direction you choose. Made from solid aluminium. Includes 500mm wire. Remote 700mA constant current driver required.











PART NO













LAMP TEMP LUMENS COLOURS





SLIM SQUARE LED STEP LIGHT LAN-SLIM3K-SQUARE

Square recessed LED step light which emits light two ways, up and down or left and right depending on which direction you choose. Made from solid aluminium. Includes 500mm wire. Remote 700mA constant current driver required.



















LAMP TEMP **LUMENS COLOURS** PART NO



ROUND SURFACE MOUNTED STEP LIGHT 19978, 19979

A surface mounted round wall or step light for interior or exterior applications. Simple yet clean in design yet fully functional. Die cast aluminium body with silver colour polyester coated finish. Built-in LED driver. Non-dimmable.





















LAMP TEMP LUMENS COLOURS PART NO



SQUARE SURFACE MOUNTED STEP LIGHT 19980, 19981

A surface mounted square wall or step light for interior or exterior applications. Simple yet clean in design yet fully functional. Die cast aluminium body with silver colour polyester coated finish. Built-in LED driver. Non-dimmable.





















LAMP TEMP LUMENS **COLOURS** PART NO



ROUND STEP LIGHT LAN-DOMERND

Round step light which emits light asymmetrically, perfect for washing stairs. Made from solid aluminium. 500mm wire included. Canister available on request. Remote 700mA driver required.



















LAMP TEMP **LUMENS**

COLOURS

PART NO



SQUARE STEP LIGHT LAN-DOMESQ

Square recessed LED step light which emits light asymmetrically, perfect for washing stairs. Made from solid aluminium. 500mm wire included. Canister available on request. Remote 700mA driver required.



















LAMP TEMP **LUMENS COLOURS** PART NO



EYELID STEP LIGHT LAN2015B, LAN2015SS, LAN2015S

Round recessed eyelid step light. 12V Transformer required. Available in Black, Stainless Steel or Silver.

























BLACK

PART NO



ROUND RECESSED STEP LIGHT LAN2013B, LAN2013SS, LAN2013S

Round recessed step light. 12V Transformer required. Available in Black, Stainless Steel or Silver.

























BLACK



SQUARE STEP LIGHT LANGS-031

Square recessed step light with tempered frost glass complete with mounting box. Available in Aluminium.























LAMP TEMP **LUMENS**

COLOURS

PART NO



SQUARE STEP LIGHT LANGS-032

Square recessed step light with tempered frost glass complete with mounting box. Available in Aluminium.



















LAMP TEMP LUMENS

COLOURS







SURFACE MOUNTED UP & DOWN WALL LIGHT LAN-FOCUSIP. LAN-FOCUSIPBLK

Rectangular-shaped exterior surface mounted LED up and down wall light. Constructed in die-cast aluminium and powdercoated to ensure high corrision & UV resistance. The FOCUS IP includes internal fins that can be moved to adjust light beams. Complete with integral driver. Available in Black and Silver.

















LAMP TEMP LUMENS **COLOURS** PART NO

BLACK



FADE WALL LIGHT LED LAN-FADE3K

Cube-shaped surface mounted LED wall light made from solid aluminium with powder coated white RAL9003 finish. Light is emitted indirectly in a uniform up and down direction. Complete with integral driver.





100mm



100mm



















WHITE



SURFACE MOUNTED UP & DOWN WALL LIGHT LAN-FOCUS

Rectangular-shaped surface mounted up/down LED wall light made from solid aluminium. The light beams can be adjusted by moving the internal fins. Can be used internally or externally. Complete with integral driver.





















LAMP TEMP **LUMENS** **COLOURS**



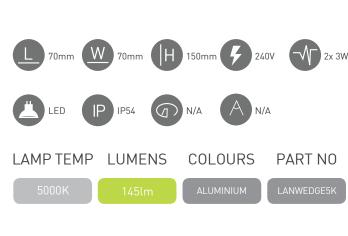
WAVE LED LANWAVEBB3K

The lamp body is made of extruded pure aluminium, then shaped via CNC. The surface is then varnished after brushing. The SMD LED light source is diffused with an efficient light transmission lens. Complete with gear.



LAMP TEMP LUMENS COLOURS PART NO

BRUSHED ALUMINIUM LANWAVEBB31



WEDGE UP & DOWN WALL LIGHT LAN-WEDGE5K

Complete with integral driver.

Surface mounted LED up and down wall light. Made from solid aluminium.



DRIFT WALL LIGHT LANDRIFTBK6W3K, LANDRIFTSIL6W3K

2 x 3W LED slimline exterior wall light narrow light up and wide light down. Die cast aluminium body. 240V wiring, built in 350mA LED Driver. Non-dimmable. Available in Warm White. Silver or Black finish.







X-WAVE WALL LIGHT 19462, 19463

A contemporary alternative to traditional wall lights. Made from a high quality cast aluminium then surface treated before a polyester silver powder coat is applied. With amazing 25° upward illumination to a wide 45° downward light. Integral LED driver. IP54 rated. Non-dimmable.



LAMP TEMP	LUMENS	COLOURS	PART NO
3000K	500lm	SILVER	19462 Warm White
5000K	580lm	SILVER	19463 White

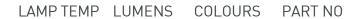


I-BOOK WALL LIGHT 19464, 19465

SMD

2 x 3W LED exterior wall light wide light up and narrow light down. Die cast aluminium body, custom silver powder coat. 25º up-beam and 5º downbeam. 240V wiring, built in 350mA LED Driver. Non-dimmable.









SURFACE MOUNT SPIKE CLIP WALL LIGHT LAN7473

Surface mount matt frost glass spike clip wall light. Available in Satin Chrome.





SURFACE MOUNTED SPIKE CLIP WALL LIGHT LAN4305

Surface mount matt frost glass spike clip wall light. Available in Satin Chrome.



LAMP TEMP LUMENS **COLOURS** PART NO





ALABASTER WALL LIGHT LAN2154

Surface mount alabaster swirl glass wall light. Available in Satin Chrome.







ADJUSTABLE SPOT LIGHT LAN102102GRY

Adjustable LED outdoor spotlight. This spotlight provides 9W of high intensity light. Constructed from die-cast aluminium and with an IP65 rating, provides a resilient product suited to most outdoor applications. Optional Spike. Available in Warm White. In Dark Grey finish.





160mm (















LUMENS LAMP TEMP **COLOURS** PART NO

DARK GREY



SURFACE MOUNTED DIE CAST LAN8028B, LAN8028S

Surface mounted die-cast with aluminium reflector. LAN8028G-70W G12 MH version available fitting only or kit P.O.A. Available in Black or Silver.





175mm 125mm















LUMENS LAMP TEMP **COLOURS** PART NO

BLACK



ADJUSTABLE WALL SPOTLIGHT LAN2030BK, LAN2030SS, LAN2030SIL

Surface mounted adjustable wall spotlight complete with lamp. 12V transformer required. Available in Black, Stainless Steel or Silver.















COLOURS PART NO **COLOURS** PART NO

BLACK



ADJUSTABLE WALL SPOTLIGHT LAN2030T/BLK, LAN2030T/SS, LAN2030T/SIL

Surface mounted adjustable wall spotlight complete with lamps & integral electronic control gear. Available in Black, Stainless Steel or Silver.





60mm









MR16







COLOURS PART NO **COLOURS** PART NO











FIXED WALL DOWN LIGHT LAN2040T/BLK, LAN2040T/SS, LAN2040T/SIL

Surface mounted fixed wall down light complete with lamps & integral electronic control gear. Available in Black, Stainless Steel or Silver.





















COLOURS PART NO **COLOURS** PART NO

BLACK



UP & DOWN UNI-LIGHT SPOTLIGHT LAN2010/BLK, LAN2010/SS, LAN2010/SL

Surface mounted up & down uni-light spotlight complete with lamps. 12V Transformer required. Available in Black, Silver or Stainless Steel.















Surface mounted up & down uni-light spotlight complete with lamps & integral electronic control gear.





























PART NO **COLOURS** PART NO **COLOURS**

BLACK

COLOURS

PART NO

COLOURS BLACK



FIXED WALL DOWN LIGHT LAN2040BK, LAN2040SS, LAN2040SIL

Surface mounted fixed wall down light complete with lamps. 12V Transformer required. Available in Black, Stainless Steel or Silver.



















COLOURS PART NO

LAN2040SIL



COLOURS



PART NO

STAINLESS STEFI

LAN2040SS

N/A





UP & DOWN GU10 WALL LIGHT LAN20101BLK. LAN20101TI

Surface mounted up & down wall spotlight. 2x 5W Warm White non-dimmable Lamps included. Available in Black, Titanium Aluminium or Anodised Aluminium.



















LAMP TEMP LUMENS COLOURS PART NO

3000K N/A

N/A

BLACK

LAN20101TI



ADJUSTABLE GU10 WALL SPOTLIGHT LAN20301BLK, LAN20301TI

Surface mounted adjustable wall spotlight. 5W Warm White non-dimmable Lamp included. Available in Black, Titanium Aluminium or Anodised Aluminium.



















LAMP TEMP LUMENS COLOURS PART NO

3000K





LAN20301BLK

3000K N/A







FIXED GU10 WALL DOWN LIGHT LAN20401BLK, LAN20401TI

Surface mounted fixed wall down light. 5W Warm White non-dimmable Lamp included. Available in Black, Titanium Aluminium or Anodised Aluminium.



















LAMP TEMP LUMENS COLOURS PART NO

3000K

N/A

BLACK

LAN20401BLK

3000K

N/A

TITANIUM ALUMINIUM LAN204011



UP AND DOWN LED WALL LIGHT RGB WL070RGBW

This 24W wall-mounted colour-change LED is practical and versatile. By throwing light upwards towards the ceiling and downwards towards the floor, it provides a much wider zone of illumination. Gives you the entire range of colours or choose pure white light for the times when practicality is more important than atmosphere. Complete with wall fittings. 5 year warranty.













24W











LAMP TEMP LUMENS

COLOURS

PART NO





UP AND DOWN LED WALL LIGHT

WL070A, WL170A, WL370A

A direct to mains LED wall light that delivers light both up and down a wall, pillar or post. Extremely durable, suitable for both indoor and outdoor applications and can deliver usable light in a choice of Warm White or Neutral White.



















COLOURS PART NO **COLOURS** PART NO

COPPER

BLACK



LED WALL LIGHT

WL075AWW, WL075ANW, WL175ANW

A direct to mains LED wall light made from anodised aluminium and IP rated to 65, suitable for decorating walls, pillars or posts with floods of light. Complete with fixings. Available in Warm White or Neutral White.



104mm



























LED WALL LIGHT RGB

WL075CARGB

Bring walls to life with this stylish anodised aluminium wall unit. It washes a section of the wall in RGB colour. The beam angle is 56° for a broader reach. Whether you point the beam up or down will depend on the effect you want to create. Complete with wall fixings.





















LAMP TEMP LUMENS

COLOURS



LED WALL LIGHT

WL060WW, WL060NW, WL160WW, W160NW

Using a halo effect combined with a downward LED, makes this product ideal for both entrance and hall ways. Suitable for both indoor or outdoor and finished to a very high standard using anodised aluminium; this wall light will compliment any lighting scheme. Available in Warm White or Neutral White.













PART NO











COLOURS PART NO



COLOURS

BLACK

LED WALL LIGHT WL140AFWW, WL140AFNW, WL240AFWW, WL240AFNW

Replace your existing wall light with the WL140A, equivalent to a 35W halogen and using an integral power supply, makes it simple and easy to do. Using an adjustable head and cowl design for low glare, means directing the light could not be easier. Suitable for both indoor and outdoor applications.



















COLOURS

PART NO

COLOURS

PART NO

<u>WL14</u>0AFWW

BLACK

BLACK





LED WALL LIGHT

WL220AMAINS

A straight to mains LED Wall light, making it simple and easy to install. Using an adjustable head that can also rotate, means directing the light could not be easier. Suitable for both indoor and outdoor applications. Available Flood or Spot lens. In Warm White or Neutral White.

















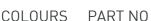
























LED WALL LIGHT WL220A, WL020ABLK, WL320A

Features three 1W high power LEDs giving an awesome lighting effect. Making this ideal for lighting walls, path ways or picking out key features in a room. Suitable for both indoor and outdoor applications. Available in Flood or Spot lens. In Warm White or Neutral White.



145mm























COLOURS









BLACK



LED WALL LIGHT RGB WL220CARGB, WL021CARGB

Let there be light – and light of every colour – wherever you want. This stylish anodised aluminium outdoor wall unit creates theatrical effects for any location. With wall fixings included and a 90° tilt angle, you can point this RGB light show in any direction. Complete with wall fixings.



















LAMP TEMP LUMENS COLOURS

BLACK



PART NO



LED ADJUSTABLE MINI WALL LIGHT MF02IP, MS02IP

Mini wall lights are stylish and functional. Great for lighting pictures and focal items. Made from marine grade stainless and IP rated to 65 allows

for installation both indoor and out. In Spot or Flood lens. Choose from $6\,$ ambient LED colours. 3 wall mounting brackets also available.



















LAMP TEMP LUMENS **COLOURS**

PART NO



LED WALL LIGHT MC040WW, MC040NW

Stylish, functional and durable wall light. Using 4 LED's creates a smooth light output suitable for lighting down walls and over entrance ways. Complete with integral power supply and with wall fixings makes the MC040 easy to install in any environment. Available in Warm White and Neutral White.



142mm



















LAMP TEMP LUMENS COLOURS PART NO



LED DECORATIVE WALL LIGHT

MC050WW, MC050NW

The MC050 combines a remarkable light output with a striking light effect ideal for bringing to life any installation. Is straight to mains and IP-rated for both internal and external environments. Constructed in anodised aluminium. Available in Warm White and Neutral White.





















LAMP TEMP LUMENS **COLOURS**



LED MINI CUBE WALL LIGHT MC010S

The MC010 creates stunning effects on walls in both residential and commercial environments. Using a spot lens keeps the light narrow and direct, sending light over long distances. Constructed in anodised aluminium. Available in 6 ambient LED colours.

























LAMP TEMP **LUMENS**



PART NO



LED MINI CUBE WALL LIGHT

MC020SWW, MC020SNW

Stylish, functional and finished to the highest standards in aluminium, the MC020 creates stunning effects on walls in both residential and commercial environments. Using a spot lens keeps the light narrow and direct, sending light over long distances. Available in 6 ambient LED colours.



















LAMP TEMP **LUMENS**

COLOURS

MC020SNW Neutral White

PART NO

MC020SWW



LED MINI CUBE WALL LIGHT

MC015SNW, MC015SWW, MC015SBL

The MC015 creates stunning effects on walls in both residential and commercial environments. Using a spot lens keeps the light narrow and direct, sending light over long distances. Complete with an integral power supply, wall fixings and pattress box makes installation quick and easy.















1.5W



LED







COLOURS PART NO

COLOURS

PART NO



LED MINI CUBE WALL LIGHT

MC025SNW, MC025SBL

The MC025 creates stunning effects on walls in both residential and commercial environments. Using a spot lens keeps the light narrow and direct, sending light over long distances. Complete with an integral power supply, wall fixings and pattress box makes installation quick and easy.























LAMP TEMP

MC025SBL



LED DECORATIVE MINI LIGHT ML02WW, ML02NW

Contemporary, chic, yet rugged, the MLO2 decorative mini-light adds style to floors, bars, walls and stairs. Made from marine grade stainless steel and IP rated to 68 ensures you can use this product indoors or out. Choose from 6 ambient LED colours.



















LAMP TEMP LUMENS COLOURS PART NO



ML02WW



LED MINI HALO WALL LIGHT ML03WW, ML03NW

Add impact to any area with the MLO3 wall light. An elegant 'halo' effect is created around the unit in a choice of 6 ambient LED colours. Finished to a high standard using anodised aluminium, this trendy mini-light will look great in superior establishments and homes.

















LAMP TEMP LUMENS **COLOURS** PART NO



LED ROTATABLE OCTAGONAL WALL LIGHT OCTOLEDWW. OCTOLEDNW

This eight sided wall light featuring a quality anodised aluminium finish, with four LED's on opposing sides, creates a light effect that is both modern and elegant. By simply rotating the product on the wall you can select any angle of light as required. Complete with a wall fixing bracket.







100mm

COLOURS





LAMP TEMP









LUMENS







PART NO



LED FAN EFFECT WALL LIGHT WL041IP

The WL041 IP really is something different. Over a hundred tiny fins produce large blades of light across walls and ceilings in dramatic fashion. IP rated to 65, made from anodised aluminium and complete with an integral power. Parallel wired. Available in Neutral White, Amber or Blue.



















LAMP TEMP LUMENS







SURFACE MOUNTED EXTERIOR WALL LIGHT CLWL21STSES, CLWL21STS118

Surface mounted exterior light with opal polycarbonate diffuser. Lamp supplied with PLC option. Constructed in 316 Marine-grade Stainless Steel. 240V. IP44 rated.











PART NO











LAMP TEMP **LUMENS**





COLOURS





SURFACE MOUNTED EXTERIOR WALL LIGHT CLWL22STSES, CLWL22STS118

Surface mounted exterior light with opal polycarbonate diffuser. Lamp supplied with PLC option. Constructed in 316 Marine-grade Stainless Steel. 240V. IP44 rated.



















LAMP TEMP LUMENS **COLOURS** PART NO



ALPHA 1 WALL MOUNTED LIGHT

19400, 19401

Square body exterior wall light facing down. Constructed from Pure 6063 Grade Aluminium and completed with a Natural Clear Anodised Finish. Ideal for coastal areas. Comes complete with a high-performance 6W GU10 replaceable lamp (dimmable*) or without. Available in Silver.



















GU10











LAMP TEMP **LUMENS**







COLOURS

PART NO





ALPHA 2 WALL MOUNTED LIGHT

19402, 19403

Square body exterior wall light facing up and down. Constructed from Pure 6063 Grade Aluminium and completed with a Natural Clear Anodised Finish. Ideal for coastal areas. Comes complete with 2x 6W GU10 LED replaceable lamps (dimmable*) or without. Available in Silver.





















LAMP TEMP LUMENS



COLOURS



ELITE 1 WALL MOUNTED LIGHT 19404, 19405

Round body exterior wall light facing down. 6063 Grade Aluminium with a Natural Clear Anodised Finish. Available with a high-performance 6W GU10 replaceable lamp (dimmable*) or without. Available in Silver.























LAMP TEMP LUMENS COLOURS PART NO





ROUND UP & DOWN WALL LIGHT LANMR3010STS

Surface mounted wall light. Constructed in 316 Stainless Steel. Waterproof silicone seal gasket and 8mm thick toughened flat trim glass diffuser. Complete with dimmable driver. Available in Stainless Steel.







180mm















LAMP TEMP LUMENS COLOURS PART NO



ELITE 2 WALL MOUNTED LIGHT 19406, 19407

Round body exterior wall light facing up and down. Constructed from Pure 6063 Grade Aluminium and completed with a Natural Clear Anodised Finish. The ELITE-1 is available with a high-performance 6W GU10 replaceable lamp (dimmable*) or without. Available in Silver.





LAMP TEMP LUMENS























COLOURS PART NO

3000K	350lm	SILVER	19406 Warm White
5000K	380lm	SILVER	19407



ROUND UP & DOWN WALL LIGHT LANMR3010BLK

Surface mounted wall light. Constructed in aluminium and powdercoated to ensure high corrision & UV resistance. Waterproof silicone seal gasket and 8mm thick toughened flat trim glass diffuser. Complete with meanwell driver. Available in Black.



















LAMP TEMP **LUMENS COLOURS**

BLACK



ROUND UP & DOWN WALL LIGHT LANMR4010BLK

Surface mounted wall light. Constructed in aluminium and powdercoated to ensure high corrision & UV resistance. Waterproof silicone seal gasket and 8 mmthick toughened flat trim glass diffuser. Complete with meanwell driver. Available in Black.























LAMP TEMP **LUMENS**

COLOURS

PART NO

BLACK



ROUND UP & DOWN WALL LIGHT LANMR6010STS

Surface mounted wall light. Constructed in 316 Stainless Steel. Waterproof silicone seal gasket and 8mm thick toughened flat trim glass diffuser. Complete with meanwell driver. Available in Stainless Steel.





















PART NO

LAMP TEMP

LUMENS

COLOURS



ROUND UP & DOWN WALL LIGHT LANUDR15302

Surface mounted wall light. Constructed in aluminium and powdercoated to ensure high corrision & UV resistance. Waterproof silicone seal gasket and 8mm thick toughened flat trim glass diffuser. Complete with meanwell driver. Available in Black.



































SQUARE UP & DOWN WALL LIGHT LANMS3010BLK

Surface mounted wall light. Constructed in aluminium and powdercoated to ensure high corrision & UV resistance. Waterproof silicone seal gasket and 8mm thick toughened flat trim glass diffuser. Complete with meanwell driver. Available in Black.























LAMP TEMP LUMENS

COLOURS

PART NO

BLACK



SQUARE UP & DOWN WALL LIGHT LANMS3010STS

Surface mounted wall light. Constructed in 316 Stainless Steel. Waterproof silicone seal gasket and 8mm thick toughened flat trim glass diffuser. Complete with dimmable driver. Available in Stainless Steel.























LAMP TEMP LUMENS

COLOURS

PART NO



SQUARE UP & DOWN WALL LIGHT LANMS6010BLK

Surface mounted wall light. Constructed in aluminium and powdercoated to ensure high corrision & UV resistance. Waterproof silicone seal gasket and 8mm thick toughened flat trim glass diffuser. Complete with meanwell driver. Available in Grey.



















LAMP TEMP **LUMENS COLOURS** PART NO





ECHO SM UP AND DOWN LED WALL LIGHT ECHOBLK9W3K, ECHOSIL9W3K,

A modern, exterior surface mounted LED wall light. Die-cast aluminium body and powdercoated to ensure high corrision & UV resistance. The ECHO is ideally suited to provide accent lighting and illuminating vertical surfaces. Complete with integral driver. Available in Black and Silver. In Warm White.





















LAMP TEMP LUMENS **COLOURS** PART NO







MINI RECTANGLE WALL LIGHT LAN201102STS

A modern outdoor 9W LED wall light. Super sleek design with an open to allow the high power LED to shine from top to bottom, creating a beautiful lighting effect. 202 Stainless Steel body with clear PC diffuser. Available in Warm White.



LAMPTEMP LUMENS COLOURS PART NO

000K 800lm STAINLESS LAN201102S



RECTANGLE WALL LIGHT LAN201103STS

A modern outdoor 12W LED wall light. Super sleek design with an open to allow the high power LED to shine from top to bottom, creating a beautiful lighting effect. 202 Stainless Steel body with clear PC diffuser. Available in Warm White.







UP AND DOWN LED WALL LIGHT LAN101105GRY

A direct to mains 6W LED outdoor wall light made from die-cast aluminium and IP rated to 65, suitable for decorating walls, pillars or posts with floods of light. Available in Warm White. In Dark Grey finish.



DARK GREY



UP AND DOWN LED WALL LIGHT LAN101104GRY

A direct to mains 12W LED outdoor wall light made from die-cast aluminium and IP rated to 65, suitable for decorating walls, pillars or posts with floods of light. Available in Warm White. In Dark Grey finish.



LAMP TEMP LUMENS COLOURS PART NO

3000K 800lm DARK GREY LAN101104GRY



SURFACE MOUNTED GRILL BULKHEAD CL542141

Surface mounted exterior wall/ceiling light with aluminium dies cast body and opal polycarbonate diffuser. Ceramic lamp holder with ES model. Lamp supplied with PLC model only. Emergency options available.







147mm

COLOURS **COLOURS COLOURS** PART NO

BLACK WHITE



SURFACE MOUNTED EYELID BULKHEAD CL542142

Surface mounted exterior wall/ceiling light with aluminium dies cast body and opal polycarbonate diffuser. Ceramic lamp holder with ES model. Lamp supplied with PLC model only. Emergency options available











GLS

13W

18W







COLOURS **COLOURS COLOURS** PART NO

BLACK

WHITE



SURFACE MOUNTED OPEN FACE BULKHEAD CL542144

Surface mounted exterior wall/ceiling light with aluminium dies cast body and opal polycarbonate diffuser. Ceramic lamp holder with ES model. Lamp supplied with PLC model only. Emergency options available.



















COLOURS COLOURS COLOURS PART NO

BLACK

WHITE



HORIZON OVAL PLAIN BUNKER LANHORIZONOV12W3K, LANHORIZONOV12W4K

All polycarbonate oval bulkhead suitable for wall and ceiling applications. With plain trim design with frosted diffuser. IP66 weatherproof with IK10 Impact Rating. Available in Black or Grey. In Warm White or Neutral White.



















LAMP TEMP **LUMENS**



PART NO





BLACK GREY



HORIZON ROUND PLAIN BUNKER

LANHORIZONRD12W3K, LANHORIZONRD12W4K

All polycarbonate round bulkhead suitable for wall and ceiling applications. With plain trim design with frosted diffuser. IP66 weatherproof with IK10 Impact Rating. Available in Black or Grey. In Warm White or Neutral White.























LAMP TEMP **LUMENS**



COLOURS



PART NO









ROUND EXTERIOR BUNKER

LAN304102GRY, LAN304102SIL

Round plastic outdoor 13W LED bulkhead with opal PC diffuser and built in driver. IP65 rated. Impact resistant rating of IK10. Available in Neutral White. In Dark Grey or Silver finish.





















LAMP TEMP **LUMENS COLOURS** PART NO

DARK GREY



265MM LED PLAIN BUNKER

LAN2124BLK23WLED4K, LAN2124SIL23WLED4K

265mm round cast aluminium LED plain bunker with opal PC diffuser. Surface mount onto wall or ceiling. IP65 rated. Available in Black or Silver.





































365MM LED PLAIN BUNKER

LAN2134BLK23WLED4K, LAN2134SIL23WLED4K

365mm round cast aluminium LED plain bunker with opal PC diffuser. Surface mount onto wall or ceiling. IP65 rated. Available in Black or Silver.



























LAMP TEMP LUMENS













265MM PLAIN BUNKER LAN2124B, LAN2124S

265mm round cast aluminium plain bunker with opal PC diffuser. Available in Black or Silver.





















LAMP TEMP **LUMENS COLOURS**







PART NO



365MM PLAIN BUNKER LAN2134B, LAN2134S

365mm round cast aluminium plain bunker with opal PC diffuser. Available in Black or Silver.



















LAMP TEMP **LUMENS COLOURS** PART NO





265MM GRILL GUARD BUNKER LAN2122B, LAN2122S

265mm round cast aluminium grill guard bunker with opal PC diffuser. Available in Black or Silver.






























365MM GRILL GUARD BUNKER LAN2132B, LAN2132S

365mm round cast aluminium grill guard bunker with opal PC diffuser. Available in Black or Silver.











2x 26W









LAMP TEMP LUMENS **COLOURS**



BLACK



SMALL ROUND OPEN FACE BUNKER LAN127400, LAN127401

Small round polycarbonate open face bunker with opal diffuser. Available in Black or White.







OVAL EXTERIOR BULKHEAD LAN304104GRY, LAN304104SIL

Outdoor 9W LED plastic outdoor bulkhead with opal PC diffuser and built in driver. Impact resistant rating of IK10. Available in Neutral White. In Dark Grey or Silver finish.







OVAL EXTERIOR BULKHEAD

LAN304105GRY, LAN304105SIL

Outdoor 18W LED plastic outdoor bulkhead with opal PC diffuser and built in driver. Impact resistant rating of IK10. Available in Neutral White. In Dark Grey or Silver finish








SMALL OVAL GUARD BUNKER LAN33361B, LAN33361S

Small oval cast aluminium bunker with guard. Available in Black or Silver.





SURFACE MOUNTED BRICKLIGHT CLBD601

Surface mounted louvered wall/bricklight. Made from Aluminium with tempered frost glass. Ceramic lampholder in ES model. Lamp supplied with PLC model only. Available in Black or Silver.























COLOURS

PART NO

PART NO

PART NO









SURFACE MOUNTED BRICKLIGHT

CLBD602

Surface mounted plain wall/bricklight . Made from Aluminium with tempered frost glass. Ceramic lampholder in ES model. Lamp supplied with PLC model only. Available in Black or Silver.























PART NO PART NO



COLOURS



PART NO



CLBD602BLK118

CLBD602SIL111



RECESSED BRICKLIGHT

CL3324

Recessed bricklight louvered. Made from Aluminium with tempered frost glass. Complete with mounting box. Ceramic lampholder in ES model. Lamp supplied with PLC model only. Available in Black or Silver.











































RECESSED BRICKLIGHT

CL3325

Recessed open face bricklight. Made from Aluminium with tempered frost glass. Complete with mounting box. Ceramic lampholder in ES model. Lamp supplied with PLC model only. Available in Black or Silver.





























PART NO









LED ROPE LANLEDROPE

LED Rope Light has a maximum connection length of 100m cut to length at 1500mm intervals. Produces 3.8W per meter and is IP54 rated, suitable for indoor or outdoor use. An LED rope light is a perfect addition to any dull landscape. Lamp colour available in Blue, Cool or Warm. Note: LED connector set required per length.





















COLOURS

LAMP TEMP **LUMENS**

N/A

PART NO



LED STRIP LIGHTING LANS5050W-N, LANS5050WW-N

LED Strip Lighting supplied in 5m rolls with cut out every 100mm. Produces 7.2W per meter and has a 120° viewing angle. With an IP20 rating, it is suitable for indoor use such as under kitchen island benches or cabinets. Powered by 12V DC and available in Warm White or White. With adhesive backing. Note: Do not use in a sealed, hot area.



















LAMP TEMP LUMENS **COLOURS** PART NO

N/A

N/A



LED STRIP LIGHTING

LANS5050W-PP, LANS5050WW-P

Weatherproof LED Strip Lighting supplied in 5m rolls with cut out every 100mm. Produces 7.2W per meter and has a 120° viewing angle. With an IP68 rating, this LED strip light is versatile for either indoor or outdoor applications. Powered by 12V DC and available in Warm White or White. Note: Do not use in a sealed, hot area.

















Note: Do not use in a sealed, hot area.

RGB LED STRIP LIGHTING

LANS5050RGB-N. LANS5050RGB-IP65



LED Colour Change Strip Lighting supplied in 5m rolls with cut out every

by 12V DC. Indoor (IP20) or Weatherproof (IP65) options available.

100mm. Produces 7.2W per meter and has a 120° viewing angle. Powered









LAMP TEMP











LUMENS



COLOURS



PART NO













LAMP TEMP **LUMENS**



COLOURS

PART NO













LED STRIP LIGHTING LANS5151W-N, LANS5151WW-N

LED Strip Lighting supplied in 5m rolls with cut out every 100mm. Produces 14.4W per meter and has a 120° viewing angle. It is IP20 rated, suitable for indoor use such as under kitchen island benches or cabinets. Powered by 12V DC and available in White or Warm White. With Bronze adhesive backing. Note: Do not use in a sealed, hot area.























LUMENS LAMP TEMP

COLOURS

PART NO



LED STRIP LIGHTING LANS5151W-IP65, LANS5151WW-IP65

Weatherproof LED Strip Lighting supplied in 5m rolls with cut out every 100mm. Produces 14.4W per meter and has a 120° viewing angle. With an IP rating of 65, it's a great option for any situation. Powered by 12V DC and available in White or Warm White. Bronze backing finish. Do not use in a sealed, hot area.



















LUMENS LAMP TEMP **COLOURS**





ALUMINIUM EXTRUSION LANEXT003R

Aluminium extrusion recessed complete with PMMA Opal Diffuser. Each section comes with end caps and mounting clips. Note: LED strip not included.



LAMP TEMP **LUMENS COLOURS** PART NO



ALUMINIUM EXTRUSION LANEXT011

Aluminium extrusion surface mounted complete with PMMA Opal Diffuser. Each section comes with end caps and mounting clips. Note: LED strip not included.



LAMP TEMP LUMENS **COLOURS** PART NO



ALUMINIUM EXTRUSION LANEXT002

Aluminium extrusion surface mounted complete with PMMA Opal Diffuser. Each section comes with end caps and mounting clips. Note: LED strip not included.





ALUMINIUM EXTRUSION LANEXT017R

Aluminium extrusion recessed complete with PMMA Opal Diffuser. Each section comes with end caps and mounting clips. Note: LED strip not included.





ALUMINIUM CORNER EXTRUSION LANEXT1616C

Aluminium corner extrusion surface mounted has been designed to fit in at any corner LED lighting application. The light is directed by the shape of the profile at 45 degree angle. Complete with a curved PMMA Opal Diffuser. Each section comes with end caps and mounting clips. Note: LED strip not included.





















COLOURS PART NO



ALUMINIUM CORNER EXTRUSION LANEXT1616SQ

Aluminium corner extrusion surface mounted has been designed to fit in at any corner LED lighting application. The light is directed by the shape of the profile at 45 degree angle. Complete with a square PMMA Opal Diffuser. Each section comes with end caps and mounting clips. Note: LED strip not included.





16mm









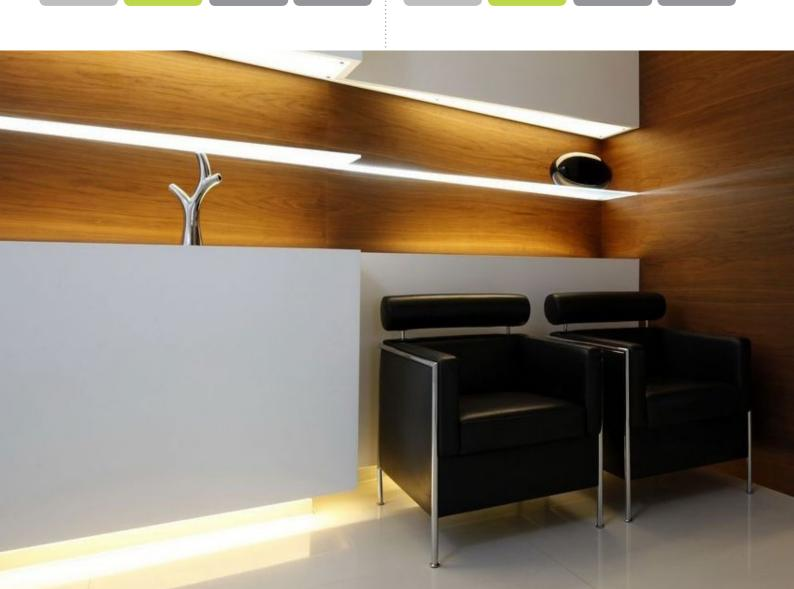








LAMP TEMP LUMENS **COLOURS** PART NO





ELBOW JOINT TRAPEZE CABLE LANWL-P01

Turnbuckle set of 4 with elbow joint to suit 4mm trapeze cable.



LAMPTEMP LUMENS COLOURS PART NO

N/A N/A CHROME LANWL-P01



TRAPEZE STAND OFF SET LANWL-03B-50, LANWL-03B-100

Trapeze stand off set to suit 4mm trapeze cable.



LAMP TEMP LUMENS COLOURS PART NO

N/A N/A CHROME LANNWL-03B-100



TRAPEZE HEAD LANWL-004

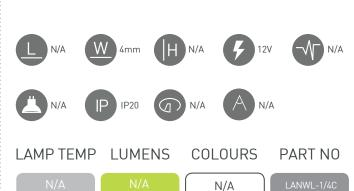
 $360\ensuremath{^\circ}$ rotational 12V Trapeze Head to suit 4mm trapeze cable.





TRAPEZE CABLE LANWL-1/4C

4mm clear coated trapeze cable.





LED PENDANT LAN-CYL3K

Architectural LED pendant made from solid aluminium. Includes 1.5m suspension cable. Complete with integral driver. Available in Aluminium.



3000K 525lm ALUMINIUM LAN-CYL3K








PANDORA LED PENDANT

19599, 19605, 19603, 19598, 19604, 19602

A contemporary luminaire, ideal as a breakfast bar light. Aluminium shade with polished chrome highlights, clear wire suspension, surface mounted canopy with integral power suppy. Non-dimmable. In Warm White or Cool White.



LAMP TEMP	PART NO	PART NO	PART NO
3200K	19599	19605	19603
	Aluminium	Black	White
4500K	19598	19604	19602
	Aluminium	Black	W hite



JUPITER LED PENDANT 35002

JUPITER crystal LED pendant complete with polished chrome backplate and utilising K9 crystal. $5\,x$ 6W GU10 LED Lamps (complimentary).





BOOMERANG 40 LED PENDANT 35020

BOOMERANG Crystal LED Pendant complete with polished chrome backplate and utilising K9 crystal. 4 x 6W GU10 LED Lamps (complimentary).





















LAMP TEMP LUMENS

COLOURS

PART NO



BOOMERANG 50 LED PENDANT 35021

BOOMERANG Crystal LED Pendant complete with polished chrome backplate and utilising K9 crystal. 6 x 6W GU10 LED Lamps (complimentary).



















LAMP TEMP LUMENS **COLOURS**

PART NO



VENUS 40 LED PENDANT

35040, 35041

VENUS Crystal LED Pendant complete with polished chrome backplate and utilising K9 crystal. 5 x 3W / 8 x 3W G9 LED Lamps (complimentary).



















LAMP TEMP





















SUSPENDED DECORATIVE HIGH BAY

LANTJH6-42W, LANTJH6-70W

Die-cast aluminium suspended decorative high bay. Available Accessories- Blue/Green/Red/Yellow glass, Aluminium reflector, Acrylic reflector. Available in Aluminium.



















LAMP TEMP **LUMENS**

COLOURS





HIGH BAY LED 200W 4K LANHB200W4K

High power 200W LED High Bay light. IP65 4K. It can be widely used in large, energy-intensive areas. Uses a high brightness Bridgelux LED chip which is an effective solution to reduce energy consumption. Aluminium heat sink and lamp shade. Complete with Meanwell Driver. 3 year warranty.







500mm









LUMENS LAMP TEMP

COLOURS

PART NO



HIGH BAY LED 200W 4K LANHBPCREF

LED High Bay IP65 4K. It can be widely used in large, energy-intensive areas. 80° beam angle PC Reflector. Uses a high brightness Bridgelux LED chip which is an effective solution to reduce energy consumption. Complete with Meanwell Driver. 3 year warranty.





400mm 510mm














LAMP TEMP **LUMENS** PART NO **COLOURS**



Track Lights



LED TRACK LIGHT

LANTRACK10W3KWHT, LANTRACK10W3KBLK

COB LED Track Light made from aluminium alloy and tempered glass. One Circuit. Dimmable. Available in Black and White. 1M Track (including end caps) and joiners also available.













LAMP TEMP

LUMENS COLOURS

PART NO





WHITE



CIRCUIT TRACK

LANTRACK-1M, LANTRACK-1MBLK

One circuit track 1 meter with power plug and end cap. Available in Black or White.



















COLOURS PART NO



LAMP TEMP



LUMENS



WHITE



LED TRACK LIGHT

LAN8611-311-3K-B, LAN8611-311-3K-WH

COB LED Track Light made from aluminium alloy and tempered glass. Non-dimmable. Available in Black and White.























PART NO **LAMP TEMP LUMENS COLOURS**

BLACK

WHITE

LAN8611-311-3K-WH



LED TRACK LIGHT

LAN8611-311-4K-B, LAN8611-311-4K-WH

COB LED Track Light made from aluminium alloy and tempered glass. Non-dimmable. Available in Black and White.

























COLOURS



LAMP TEMP **LUMENS**

BLACK

PART NO

WHITE

LAN8611-311-<u>4</u>K-WH

Track Lights



CIRCUIT TRACK LAN8414-01LEB, LAN8414-01LEWH

Three circuit track 1 meter with power plug and end cap. Available in Black or White.







PART NO









LAMP TEMP **LUMENS**



COLOURS







CIRCUIT TRACK LAN8414-02LEB, LAN8414-02LEWH

Three circuit track 2 meter with power plug and end cap. Available in Black or White.

















LAMP TEMP **LUMENS COLOURS** PART NO

BLACK

WHITE



CONNECTOR

LAN8416-02B, LAN8416-02WH

Three connector.













LAMP TEMP









LUMENS

BLACK

WHITE

COLOURS

PART NO



L-TYPE CONNECTOR LAN8416-03B, LAN8416-03WH

L-type connector.























PART NO











ROUND PANEL LIGHT LANPL180-10W

Round panel light complete with power supply. Lamp temperatures of 3000K/4000K/5000K in 550/575/600 lumens. Available in Silver trim.













PART NO









COLOURS

PART NO

COLOURS



LANPL180-10W SIL-3K

LANPL180-10W-SIL-4K



ROUND PANEL LIGHT LANPL300-20W

Round panel light complete with power supply. Lamp temperatures of 3000K/4000K/5000K in 1200/1300/1400 lumens. Available in Silver trim.



























COLOURS

PART NO

COLOURS

PART NO

LANPL300-20W SIL-3K

LANPL300-20W-SIL-4K

LED Panel Lights



SMALL SQUARE PANEL LIGHT LANPL20X20-3K, LANPL20X20-4K

Square panel light complete with power supply. Available in Silver trim.



LAMP TEMP LUMENS COLOURS PART NO 3000K 650lm SILVER LANPL20X20-3K 4000K 750lm SILVER LANPL20X20-4K



SQUARE PANEL LIGHT LANPL30X30-36W

Square panel light complete with power supply. Suspended or Surface Mount kit available on request. Lamp temperatures of 3000K/4000K/5000K in 2400/2550/2700 lumens. Available in Silver trim.





SQUARE PANEL LIGHT

LANPL30X30-18W

Square panel light complete with power supply. Suspended or Surface Mount kit available on request. Lamp temperatures of 3000K/4000K/5000K in 1200/1250/1300 lumens. Available in Silver trim.

295mm





RECTANGULAR PANEL LIGHT LANPL30X60-36W

Rectangular panel light complete with power supply. Suspended or Surface Mount kit available on request. Lamp temperatures of 3000K/4000K/5000K in 2400/2550/2700 lumens. Available in Silver trim.



LED Panel Lights



SQUARE PANEL LIGHT LANPL60X60-36W

Square panel light complete with power supply. Suspended or Surface Mount kit available on request. Lamp temperatures of 3000K/4000K/5000K in 2400/2550/2700 lumens. Available in Silver trim.



COLOURS PART NO COLOURS PART NO





SQUARE PANEL LIGHT LANPL60X60-45W

Square panel light complete with power supply. Suspended or Surface Mount kit available on request. Lamp temperatures of 3000K/4000K/5000K in 3200/3350/3500 lumens. Available in Silver trim.



LANPL60X60-45W-SIL-4K



SQUARE PANEL LIGHT LANPL60X60-56W


Square panel light complete with power supply. Suspended or Surface Mount kit available on request. Lamp temperatures of 3000K/4000K/5000K in 3700/3900/4100 lumens. Available in Silver trim.





RECTANGULAR PANEL LIGHT 36W LANPL120X30-36W

Rectangular panel light complete with power supply. Suspended or Surface Mount kit available on request. Lamp temperature of 4000K with an output of 3350 lumens. Available in Silver trim.



LAMP TEMP LUMENS COLOURS PART NO

4000K 3350lm SILVER LANPL120X30-36W-SIL-4K

LED Panel Lights



RECTANGULAR PANEL LIGHT 45W LANPL120X30-45W

Rectangular panel light complete with power supply. Suspended or Surface Mount kit available on request. Lamp temperatures of 3000K/4000K/5000K in 3200/3350/3500 lumens. Available in Silver trim.





RECTANGULAR PANEL LIGHT 72W LANPL120X30-72W

Rectangular panel light complete with power supply. Suspended or Surface Mount kit available on request. Lamp temperatures of 3000K/4000K/5000K in 4300/4450/4600 lumens. Available in Silver trim.






RECTANGULAR PANEL LIGHT 56W LANPL120X30-56W

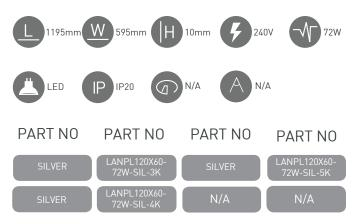
Rectangular panel light complete with power supply. Suspended or Surface Mount kit available on request. Lamp temperatures of 3000K/4000K/5000K in 3700/3900/4100 lumens. Available in Silver trim.





RECTANGULAR PANEL LIGHT 72W LANPL120X60-72W

Rectangular panel light complete with power supply. Suspended or Surface Mount kit available on request. Lamp temperatures of 3000K/4000K/5000K in 4300/4450/4600 lumens. Available in Silver trim.







LED SINGLE SLOTTER

LAN001LED-16W LAN001LED-26W

Square recessed 2-way tilt single slotter. Complete with lamp & control gear.

























METAL HALIDE SINGLE SLOTTER

LAN001K-135, LAN001K-170

Square recessed 2-way tilt single slotter. Complete with lamp & control gear.























LAMP TEMP LUMENS

COLOURS

PART NO

LAN001K-170 **70W**

Slotter Down Lights



LED DOUBLE SLOTTER

LAN002LED-16W, LAN002LED-26W

Square recessed 2-way tilt double slotter. Complete with lamp & control gear.



LAMP TEMP **LUMENS COLOURS** PART NO



METAL HALIDE DOUBLE SLOTTER

METAL HALIDE TRIPLE SLOTTER

LAN003K-335, LAN003K-370

LAN002K-235, LAN002K-270

Square recessed 2-way tilt double slotter. Complete with lamp & control gear.



LAMP TEMP **LUMENS COLOURS** PART NO

3x 35W



LED TRIPLE SLOTTER

LAN003LED-16W, LAN003LED-26W





Slotter Down Lights



SQUARE TWO-WAY SINGLE SLOTTER DOWN LIGHT LAN001CT

Square recessed two-way tilt Single Slotter Down Light. Available in Grey.



LAMP TEMP **LUMENS COLOURS** PART NO



RECTANGULAR TWO-WAY TRIPLE SLOTTER DOWN LIGHT LAN003CT

Rectangular recessed two-way tilt Triple Slotter Down Light. Available in Grey.





RECTANGULAR TWO-WAY TWIN SLOTTER DOWN LIGHT LAN002CT

Rectangular recessed two-way tilt Twin Slotter Down Light. Available in Grey.




PART NO LAMP TEMP **LUMENS COLOURS**



SLOTTER DOWN LIGHT GU10 LANE3111





Ceiling Fans



BRISK NO LIGHT 50020, 50021

A modern and stylish design fan suitable for almost all areas of the home. Featuring superior air circulation and whisper quiet operation. Die cast aluminium housing, Satin White finish. 52" plywood blades and remote control adaptable. Fully reversible..



















LAMP TEMP LUMENS





COLOURS



PART NO

WHITE

50020



BRISK 2X E27 50022, 50023

A modern and stylish design fan suitable for almost all areas of the home. Featuring superior air circulation and whisper quiet operation. Die cast aluminium housing, Satin White or Brushed Aluminium finish. 52" plywood blades and remote control adaptable. Fully reversible. Light kit with 2 x ES (E27) lampholders, designed to allow the flexibility of replacing lamps to suit required light levels. Lamps not included. 3 year in home warranty.



















LAMP TEMP LUMENS COLOURS PART NO





WHITE

50023



BRISK 25W LED 3000K 50024, 50027

A modern and stylish design fan suitable for almost all areas of the home. Featuring superior air circulation and whisper quiet operation. Die cast aluminium housing, Brushed Aluminium or Satin White motor finish. 52" plywood blades and remote control adaptable. Fully reversible. Light kit with 25W LED module (can be dimmed with LCD remote), designed to produce optimum light levels utilising the latest in LED technology. 3 year in home warranty.







365mm















LAMP TEMP LUMENS COLOURS PART NO





BRISK 25W LED 5000K 50025, 50028

A modern and stylish design fan suitable for almost all areas of the home. Featuring superior air circulation and whisper quiet operation. Die cast aluminium housing, Brushed Aluminium or Satin White motor finish. 52" plywood blades and remote control adaptable. Fully reversible. Light kit with 25W LED module (can be dimmed with LCD remote), designed to produce optimum light levels utilising the latest in LED technology. 3 year in home warranty.



















LAMP TEMP LUMENS





COLOURS

50028

PART NO

5000K

2280lm

WHITE

50025

Ceiling Fans



WINDY NO LIGHT 50070, 50071

A fresh looking fan at an affordable price. Suitable for almost all areas of the home. Featuring superior air circulation and whisper quiet operation. Satin White or Brushed Nickel finish. 48" plywood blades and remote control adaptable. Fully reversible.



N/A N/A WHITE 50070



VIENTO NO LIGHT 50080, 50081

A high performing fan with clean line design suitable for almost all areas of the home. Featuring the option to create a three blade fan or four blade fan depending on the desired appeal. Superior air circulation and whisper quiet operation. Brushed Nickel motor finish. 48" stainless steel (304) blades and remote control adaptable. Fully reversible.



BRUSHED NICKEI

WHITE




WINDY E27 50072, 50073

A fresh looking fan at an affordable price. Suitable for almost all areas of the home. Featuring superior air circulation and whisper quiet operation. Satin White or Brushed Nickel finish. 48" plywood blades and remote control adaptable. Fully reversible. Light kit with 1 x ES (E27) lampholder, designed to allow the flexibility of replacing lamps to suit required light levels. Lamp not included.

420mm



1200mm





VIENTO 2X E27 50082, 50083

A high performing fan with clean line design suitable foralmost all areas of the home. Featuring the option to create a three blade fan or four blade fan depending on the desired appeal. Superior air circulation and whisper quiet operation. Brushed Nickel finish. 48" stainless steel (304) blades and remote control adaptable. Fully reversible. Light kit with 1 x ES (E27) lampholder, designed to allow the flexibility of replacing lamps to suit required light levels. Lamp not included.



N/A	N/A	BRUSHED NICKEL	50083
N/A	N/A	WHITE	50082





LED POND LIGHT 5W LANPOND3040

Illuminate your garden or pond from any angle- this swivel mounted universal light throws a beam in any direction. Black in colour with triple layer coating for high resistance to corrosion. 3M cable. Available in Warm White.



















LAMP TEMP

LUMENS

BLACK



COLOUR CHANGE LED LIGHT UL010RGBW

This marine grade Stainless Steel light is as versatile as the colours it produces. The mounting plate lets you screw it to any solid surface, while the 360° pan-and-tilt housing directs a 40° beam of constantly changing colour in any direction. Complete with wall fixings. Series Wired. 5 year warranty.







77mm









LUMENS







UNIVERSAL LED LIGHT UL010WW, UL010NW

Illumiate your garden or pond from any angle- this swivel mounted Universal light throws a beam in any direction. Made from marine grade Stainless Steel.





















LAMP TEMP LUMENS

COLOURS



COLOUR CHANGE LED LIGHT UL030RGBW

No feature of your building or your grounds is beyond the reach of this supremely versatile colour-change wall light. The combination of a simple mounting plate and a 360° swivel head means that you can place it virtually anywhere – from a low-level wall to the top of a tower – and point the light in any direction. Complete with wall fixings. Series Wired.























LAMP TEMP **LUMENS**

COLOURS

PART NO





UNIVERSAL LED LIGHT UL030WW, UL030NW

This versatile swivel-mounted Universal light offers endless possibilities. With a 360° stainless-steel bracket, 18° beam angle, IP68 water-resistance rating, and bright 7W LED light, it throws light into even the darkest and wettest environments. Made from marine grade Stainless Steel. Available in 3 ambient colours including blue.



















LAMP TEMP **LUMENS COLOURS** PART NO



POST TOP SPHERE LAN1010-200, LAN1010-250. LAN1010-300, LAN1010-400

Post-top acrylic sphere to suit 60mm OD post. 200mm/250mm/300mm/400mm. Available in Opal or Smoke.







































LAN1010-400



ADJUSTABLE SPIKE LIGHT LANSPIKEAA12V

Adjustable outdoor spike light. Made from a solid 6063 grade aluminium and clear anodised for a spectacular finish that's suitable for the harshest of environments including coastal areas. Available in Anodised Aluminium. Please Note: Requires driver. Lamp not included. LED option available on request.



124mm





131mm



















PART NO









SPIKE GARDEN LIGHT 6W SPIKELEDBLK6W4K. SPIKELEDSIL6W4K

LED Spike Light with a high lumen output. low temperature and long lifespan. Easy to install into various lawns, pathway and general landscape lighting. Note: 12V DC driver required. Available in Black or Silver.





72mm



243mm













LAMP TEMP **LUMENS COLOURS** PART NO

Updated 1016

BLACK



SPIKE SPOT LIGHT LAN2060BLK, LAN2060STS, LAN2060TI

Inground adjustable spike spot light. Available in Black, Titanium Aluminium or Stainless Steel. Please note: Requires 12V transformer. 5W Warm White LED Lamp included (non-dimmable).





60mm















COLOURS PART NO COLOURS PART NO

BLACK





LED SPIKE LIGHT 1W SL030FWW, SL030FNW

A small, stylish, 1W high-power LED, marine-grade Stainless Steel spike light. Choose light colour from a range of two whites and four colours (amber, blue, green, red), all offering long life, low running costs and easy installation.

























LAMP TEMP LUMENS

COLOURS



LED SPIKE LIGHT 7W SL040AFWW. SL040AFNW

This 7W garden spike light throws a powerful beam of light into your garden. The black anodised casing includes a shield to prevent dazzle while the head tilts through 90° for precise direction of the beam. In Flood or Spot lens. Available in Warm White or Neutral White.





















LAMP TEMP **LUMENS**

BLACK

COLOURS

PART NO

BLACK



LED WALL WASHING LIGHT BAR LEDLINE 40045. LEDLINE400110, LEDLINE40025X6

The wall-washing light bar throws a swathe of light across the area that you want to highlight. Choose from a broad 110°, 45° mid-level or 25x6° tiltable asymmetric beam angle. 16W power output and an external IP rating, this is the ultimate LED lighting unit. Available in Warm White or Neutral White.



















COLOURS

BLACK

BLACK







110°

COLOURS PART NO

PART NO

BLACK





LED WALL WASHING LIGHT BAR RGB UL345CARGB. UL346CARGB, UL347CARGB

The wall-washing RGB light bar throws a swathe of light across the area that you want to highlight. Choose from a broad 110°, 45° mid-level or 25x6° tiltable asymmetric beam angle. 12.6W power output and an external IP rating, this is the ultimate LED lighting unit. 5 year warranty.























BLACK

BLACK









COLOURS PART NO **COLOURS**







BLACK

PART NO



LED AREA LIGHT 80W CLFA80LDBLK4

80W LED Parking light. Heavy duty die cast aluminium housing. 8500 lumen output. 4000K. IP65 rated. Pole sold seperately. Available in Black.



























LAMP TEMP

LUMENS





LED AREA LIGHT 160W CLFA160LDBLK4

160W LED Parking light. Heavy duty die cast aluminium housing. 16800 lumen output. 4000K. IP65 rated. Pole sold seperately. Available in Black.



LAMP TEMP LUMENS COLOURS PART NO

4000K 16800lm BLACK CLFA160LDBLI

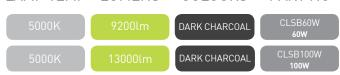


LED AREA LIGHT 60W / 100W CLSB60W, CLSB100W

60W / 100W LED Area (Shoebox) light. Can be widely used for industrial and residential areas, sidewalks, parking lots etc. Die cast aluminium housing and inbuilt high efficiency LED Driver. High luminous efficiency and long life lumileds LED. Available in 3000K/4000K/5000K/5700K. Available in Dark









LED AREA LIGHT 150W / 200W CLSB150W, CLSB200W

150W / 200W LED Area (Shoebox) light. Can be widely used for industrial and residential areas, sidewalks, parking lots etc. Die cast aluminium housing and inbuilt high efficiency LED Driver. High luminous efficiency and long life lumileds LED. Available in 3000K/4000K/5000K/5700K. Available in Dark Charcoal. 5 year warranty.



DARK CHARCOAL

DARK CHARCOAL



LED AREA LIGHT 300W CLSB300W

300W LED Area (Shoebox) light. Can be widely used for industrial and residential areas, sidewalks, parking lots etc. Die cast aluminium housing and inbuilt high efficiency LED Driver. High luminous efficiency and long life lumileds LED. Available in 3000K/4000K/5000K/5700K. Available in Dark Charcoal. 5 year warranty.



LAMP TEMP LUMENS COLOURS PART NO

5000K 33600lm DARK CHARCOAL CLSB300W 300W







LED BOLLARD LAN-SLANT3K

Sleek LED bollard made from solid aluminium. Surface mounted. 500mm wire with Integral Driver. Available in Aluminium.



















LAMP TEMP LUMENS **COLOURS** PART NO



DOME TOP BOLLARD

LANMBL1582

Dome top bollard. Constructed in aluminium and powdercoated to ensure high corrision & UV resistance. Complete with meanwell driver. Available in Black.



















CREE LED









LAMP TEMP LUMENS COLOURS PART NO

BLACK



FLAT TOP BOLLARD

LANMBL1580

Flat top bollard. Constructed in aluminium and powdercoated to ensure high corrision & UV resistance. Complete with meanwell driver. Available in Black.

























LAMP TEMP LUMENS **COLOURS** PART NO

BLACK

Bollards



FLAT TOP LED BOLLARD CL1099BBLK204, CL1099BSIL204

24W LED flat top bollard with silver cone shaped reflector and clear lens. Inbuilt LED Driver enclosed in IP Rated Box. Available in Black or Silver.











PART NO













LAMP TEMP **LUMENS**





COLOURS





SURFACE MOUNT DOME TOP BOLLARD CL3338

Surface mount bollard with aluminium body. Opal polycarbonate diffuser. Lamp supplied with PLC option only. Available in Black or Silver.























COLOURS

BLACK

PART NO

PART NO

PART NO



POST TOP BOLLARD LAN3333B, LAN3333G

Three tier aluminium bollard post top to suit 76mm OD post. Available in Black or Green.



























PART NO









GREEN





MICRO INGROUND UPLIGHT 15° LANMICRO-CV3015, LANMICRO-CV5515

Perfect marker light for in-ground, underwater or exterior applications. 8mm tempered glass lens can support 2,000kg drive over. Very low temperature on fascia means the luminaire is also safe for interiors and is ideal for use in bathrooms, kitchens and so forth. 50,000 hour lifespan and 3 year warranty.







66mm























MICRO INGROUND UPLIGHT 40° LANMICRO-CV3040, LANMICRO-CV5540

Perfect marker light for in-ground, underwater or exterior applications. 8 mmtempered glass lens can support 2,000kg drive over. Very low temperature on fascia means the luminaire is also safe for interiors and is ideal for use in bathrooms, kitchens and so forth. 50,000 hour lifespan and 3 year warranty.



























LAMP TEMP LUMENS **COLOURS** PART NO

LANMICRO-CV5540



MINI INGROUND UPLIGHT 15° LANMINI-CV3015, LANMINI-CV5015

Perfect marker light for in-ground, underwater or exterior applications. 8mm tempered glass lens can support 2,000kg drive over. Very low temperature on fascia means the luminaire is also safe for interiors and is ideal for use in bathrooms, kitchens, etc. 50,000 hour lifespan and 3 year warranty.























LAMP TEMP **LUMENS COLOURS**





MINI INGROUND UPLIGHT 40° LANMINI-CV3040, LANMINI-5040

Perfect marker light for in-ground, underwater or exterior applications. 8mm tempered glass lens can support 2,000kg drive over. Very low temperature on fascia means the luminaire is also safe for interiors and is ideal for use in bathrooms, kitchens, etc. 50,000 hour lifespan and 3 year warranty.





CREE



IP68









LAMP TEMP LUMENS **COLOURS**

PART NO



LED GROUND LIGHT 10W GL007A-NW, GL007A-WW

Contains 1x 10W LED unit that can be adjusted to 20°, bringing greater flexibility and achieving equivalent light output to a 35W halogen. Well suited for drive over situations, permanent use outdoors and being part of a retrofit or new installation. Available in both a Flood or Spot





lens and 3 ambient LED colours including Blue.



















LAMP TEMP **LUMENS COLOURS** PART NO



LED GROUND LIGHT 8W

GL007FROSTEDWW, GL007FROSTEDNW

Strong, powerful and practical, the GL007 FROSTED provides excellent light for marking any path, lobby or drive way, whilst drive over glass and direct to mains installation gives you peace of mind. The powerful 8W Luxeon led inside means it is perfect for large scale effects, giving you a professional look. 316 Stainless Steel cover ring. Available in 2 ambient LED colours.





















COLOURS

PART NO



RGBW LED GROUND LIGHT GL007RGBW

For bold outdoor colour effects, this 12W ground light is unbeatable. The LED tilts up to 20° so you can throw light back against trees, walls or other architectural or ornamental features. No one need ever suffer direct glare. For complete versatility, the white LED gives you the option to switch to a functional white light. Installation tube included. 3 year warranty.

















PART NO

12W











LAMP TEMP **LUMENS**

COLOURS



LED TWIN GROUND LIGHT 16W GL008AWW. GL008ANW

Contains 2x 8W LED units that can adjust to 20° bringing greater flexibility. Contains toughened glass and 316 Stainless Steel cover ring. Is well suited for drive over situations. Available in both a Flood or Spot lens and 2 ambient colours.























LAMP TEMP LUMENS **COLOURS**

PART NO



RGBW LED GROUND LIGHT GL008RGBW

This is the powerful 24W colour-change ground light that goes where the traffic's heaviest and the features you want to illuminate are highest. With twin LED units independently tiltable to 20°, you can direct the light towards the features that count. The addition of the white LED means you can flood the scene with functional white light for evenings when practicality is more important than atmosphere. Installation tube included. 3 year warranty.

































LED GROUND LIGHT 22W GL009AWW, GL009ANW

Real power without the hassle of ongoing maintenance. With just 3 adjustable, 7W Luxeon LED unit inside means it's perfect for large scale effects. Also the adjustability of the light angle means it's great for lighting trees, buildings, statues and driveways. Stainless Steel cover ring and aluminium body. And with a built in power supply, means straight to mains simplicity too. Available in both a Flood or Spot lens.

























LAMP TEMP **LUMENS**





PART NO



GL009ANW Neutral White



MINI LED GROUND LIGHT GL016WW. GL016NW

Powerful and stylish, the 1W LED powered light features marine grade Stainless Steel and is submersible in water down to 9m. This mid-sized, stainless steel 1W ground light is ideal for lighting paths, decking and water features. Series Wired. Available in 6 ambient LED colours. Note: Canister available.

























LAMP TEMP **LUMENS**





COLOURS

PART NO



MINI LED GROUND LIGHT GL016RGBW

Marine grade stainless steel is what gives this ground light its ability to shine even when the ground puddles over. A 5mm toughened glass cover lets you walk all over it, and the RGBW LEDs give you the option to create as much colour as you like. With the white LED, you can go further and bathe your grounds in pure white light, which is practical as well as attractive. Installation tube available. 5 year warranty.



















LAMP TEMP LUMENS

COLOURS

PART NO



MINI LED GROUND LIGHT GL018CWW, GL018CNW

This mini path marker/ground light is ideal for both domestic and public applications. Its low profile discreet design makes this unit a must for decking areas, lobbies and walkways. Low in power consumption and cost effective. Constructed in 316 Stainless Steel. Requires 24V DC Driver. Available in 6 ambient LED colours.





























COLOURS

PART NO



MINI LED GROUND LIGHT GL019FWW, GL019FNW

Discreet yet powerful, this 1W LED powered ground light is perfect for dance floors, decking areas, entrance halls and pathways. Either indoors or outdoors, the IP68 marine grade Stainless Steel unit is available in 6 ambient LED colours. Series Wired. Note: Canister available.































COLOURS

PART NO



LED SPOT GROUND LIGHT GL019SWW, GL019SNW

Discreet yet powerful, this 1W LED powered ground light is perfect for decking areas, entrance halls and pathways. Indoors or out, the IP68 marine grade stainless steel unit will give a flawless performance for many years of maintenance free operation. Series Wired. Available in 6 ambient LED colours Note: Canister available























LAMP TEMP LUMENS





COLOURS



PART NO



SQUARE MINI LED GROUND LIGHT 1W GL019SQNW, GL019SQWW

Discreet yet powerful, this 1W LED powered ground light is perfect for dance floors, decking areas, entrance halls and pathways. Available in Flood or Spot and in 3 ambient LED colours. The IP68 marine grade Stainless Steel unit can be used

40mm



either indoors or outdoors. Series Wired. Note: Canister available.













LAMP TEMP LUMENS **COLOURS** PART NO



LED SLOTTED GROUND LIGHT

GL021WW. GL021NW

This exclusive, robust yet attractive, mid-sized, LED slot light is ideal for path, lobby and deck lighting. The light exits via 30° slots giving precise light output where you want it, and eliminates glare where you don't. Inexpensive to run and maintenance free. Available in Neutral White, Warm White and Blue Light. Note: Canister available.



N/A



















LAMP TEMP LUMENS COLOURS PART NO





LED SQUARE SLOTTED GROUND LIGHT GL022WW. GL022NW

This exclusive, robust yet attractive, mid-sized, LED slot light is ideal for path, lobby and deck lighting. The light exits via 30° slots giving precise light output where you want it, and eliminates glare where you don't. Inexpensive to run and maintenance free. Available in Neutral White, Warm White and Blue Light. Note: Canister available.























LAMP TEMP **LUMENS**



IP68



COLOURS

PART NO





GL022NW Neutral Whit



LED GROUND LIGHT 3W GL040WW, GL040NW

Equivalent to a 20W halogen, this marine grade Stainless Steel ground light is ideal for lighting walls, trees and walkways. Available in Flood or Spot, 3 ambient LED colours and submersible up to 9M, the GL040 with its low profile will compliment any surroundings and bring to life your outdoor lighting scheme. Series Wired. Note: Canister available.













PART NO













LAMP TEMP **LUMENS**

COLOURS



INGROUND UPLIGHT RGB GL040CARGB

For imaginative lighting effects involving shrubs or low-level architectural features, this 3W walk-over ground light is ideal. Made from marine grade stainless steel and IP67 rated, this ground light takes on a life of its own in the most inhospitable corners of your garden. Place a network of them across your premises, and you'll see the familiar in a completely different light after dark. Series Wired. Installation tube available. 5 year warranty.





















LAMP TEMP **LUMENS**

COLOURS

PART NO



LED SQUARE GROUND LIGHT 3W GL041WW, GL041NW

Equivalent to a 20W halogen, this marine grade Stainless Steel ground light is ideal for lighting walls, trees and walkways. Available in Flood or Spot, Warm White or Neutral White and submersible up to 9M, the GL041 with its low profile and square facia will compliment any surroundings. Constructed in 316 Stainless Steel. Note: Canister available.









350mA













S 12°



LAMP TEMP **LUMENS COLOURS**

PART NO



LED GROUND LIGHT 3W GL050WW, GL050NW

The GL050 uses a frosted effect for a softer tone of light and is perfect as a marker light positioned along walls, paths, in lobbies or flower beds for a professional look. Available in 3 ambient LED colours. Note: Canister available.



























PART NO



LED GROUND LIGHT 3W GL050RGBW

This is the ground light that gives you the most subtle colour changes for indoor and outdoor use. Mount an array of them on the ground or on the walls. The inclusion of RGBW, a frosted glass cover, and a wide 100° beam angle gives this walk-over ground light the ability to flood the scene with soft light. Constructed in marine grade Stainless Steel. Series Wired. 5 year warranty.



























PART NO



LED SQUARE GROUND LIGHT 3W GL051WW, GL051NW

The GL051 uses a frosted effect for a softer tone of light and is perfect as a marker light positioned along walls, paths, in lobbies or flower beds for a professional look. Available in 3 ambient LED colours. Note: Canister available.




















LAMP TEMP LUMENS **COLOURS** PART NO



LED GROUND LIGHT 7W GL090WW. GL090NW

Equivalent to a 35W halogen, this marine grade stainless steel ground light is ideal when looking for that extra level of light. Available in Flood or Spot lens, 3 ambient LED colours and submersible up to 9m, the GL090 is the perfect ground light for any outdoor installation including those difficult water features.







































LED GROUND LIGHT 12W GL090RGBW

With four colour-change LEDs (including white), this powerful 12W ground light gives you just about every colour you can imagine, including the softest pastels and the purest bright white. Since the LED is made from marine-grade stainless steel with an IP67 rating, you could instead light up your bathroom or the area around your swimming pool. Installation tube available.

































PART NO



LED MINI DECORATIVE LIGHT 1W ML01

A modern day and elegant LED decorative mini-light, designed to add style to floors, bars, walls and ceilings. Walkover and IP68 rated, allows for installation anywhere, and the clever and stylish design of the light output means no glare even when looking directly at it, making this product perfect for stair facings. Available in 5 ambient LED colours.



















LAMP TEMP LUMENS

ENS COLOURS

PART NO

4000K

4lm

STAINLESS STEEL MI N1



TUBE LANTUBE-33, LANTUBE-50, LANTUBE-68

Aluminium installation tubes. Ideal for securing products in to concrete, soil or sand. Cut hole included for cable entry and available in 3 sizes.



















COLOURS PART NO COLOURS PART NO

ALUMINIUM

LANTUBE-33 **37mm**

ALUMINIUM


LANTUBE-68 **72mm**

ALUMINIUM

LANTUBE-50 **56mm**

N/A

N/A







20W LED FLOOD LIGHT LANFLASH20WSIL3K, LANFLASH20WSIL4K, LANFLASH20WBK4K

LED 20W Flood Light with an IP rating of 66 for exterior use. Available with an output of 3000K (1800 lumens) & 4000K (1950 lumens). Available in Black or Silver.



179mm



138mm



F0----



۰OV





LED











COLOURS PART NO COLOURS PART NO

SILVER

ANT EASTIZON SIZON



LANFLASH20WBK4K



20W LED FLOOD LIGHT

19584, 19585, 19586, 19587

LED 20W Flood Light with an IP rating of 65 for exterior use. Available with an output of 3000K or 5000K. Constructed from die-cast aluminium alloy and toughened tempered glass. Adjustable bracket. Available in Silver or White.



















COLOURS

PART NO

COLOURS

SILVER

19584 **зооок**

SILVER

19585 **5000K**

PART NO

WHITE

19586 **3000K** WHITE

19587 **5000K**

BLACK

Flood Lights



30W LED FLOOD LIGHT LAN175TG-30W3K, LAN175TG-30W4K

LED Flood Light 30W with an IP rating of 65. Available in Black/Silver.



LAMPTEMP LUMENS COLOURS PART NO

3000K N/A BLACK SILVER LAN175TG-30W3K
4000K N/A BLACK SILVER LAN175TG-30W4K



100W LED FLOOD LIGHT LAN175TG-100W3K, LAN175TG-100W4K

LED Flood Light 100W with an IP rating of 65. Available in Black/Silver.



BLACK

BLACK SILVER



50W LED FLOOD LIGHT LAN175TG-50W3K, LAN175TG-50W4K

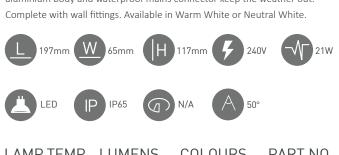
LED Flood Light 50W with an IP rating of 65. Available in Black/Silver.





21W LED DIMMABLE FLOOD LIGHT FL200FWW, FL200FNW

This Universal fitting throws the light in any direction, while the anodised aluminium body and waterproof mains connector keep the weather out. Complete with wall fittings. Available in Warm White or Neutral White.



LAMP TEMP	LUMENS	COLOURS	PART NO
3000K	1292lm	BLACK	FL200FWW Warm White
4000K	1415lm	BLACK	FL200FNW Neutral White

Spot Lights



SENTRY SINGLE SPOT LIGHT 4000K SENTRYBLK13W4K, SENTRYSIL13W4K

Our Sentry Spotlight provides an efficient and cost-effective solution for outdoor lighting. Provides a consistant wash of Neutral White LED light. Ideal for a BBQ area, backyard area, under eaves, front garage etc. IP54 rated. 3 Year Replacement warranty. Available in Black and Silver.






















LAMP TEMP LUMENS COLOURS PART NO







SENTRY TWIN SPOT LIGHT WITH SENSOR 4000K SENTRYBLK26W4KS, SENTRYSIL26W4KS, SENTRYWHT26W4KS

Our Sentry Spotlight with Sensor provides an efficient and cost-effective solution for outdoor lighting. Provides a consistant wash of Neutral White LED light. Ideal for a BBQ area, backyard area, under eaves, front garage etc. IP54 rated. 3 Year Replacement warranty. Available in Black, Silver and White.





















PART NO **COLOURS COLOURS** PART NO





SENTRY TWIN SPOT LIGHT 4000K SENTRYBLK26W4K, SENTRYSIL26W4K

Our Sentry Spotlight provides an efficient and cost-effective solution for outdoor lighting. Provides a consistant wash of Neutral White LED light. Ideal for a BBQ area, backyard area, under eaves, front garage etc. IP54 rated. 3 Year Replacement warranty. Available in Black and Silver.



















LAMP TEMP LUMENS **COLOURS** PART NO





Fluorescent Lights



SLIMLINE INTER-CONNECTABLE FLUORESCENT

LANCG1501-8, LANCG1501-14, LANCG1501-21, LANCG1501-28, LANCG1501-35

Linkable slimline fluorescent complete with lamp & electronic ballast. Available in White.























PART NO PART NO PART NO PART NO













SLIMLINE INTER-CONNECTABLE FLUORESCENT

LANCG1611A-8, LANCG1611A-14, LANCG1611A-21, LANCG1611A-28, LANCG1611A-35

Linkable slimline fluorescent complete with switch, lamp & electronic ballast. Available in White.



22mm 1487mm

















PART NO

PART NO



SURFACE MOUNT LED BATTEN

LANPLASTH40WLED4K

Our LED batten is suitable for a wide range of applications including garages, workshops and task areas where a high-output, natural white, surface mounted fitting is required. Made with extruded opal polycarbonate diffuser with UV protection and powdercoated steel housing. Available in White.



1200mm





70mm















WHITE





TORNADO SURFACE MOUNT

LANTORNADO-114, LANTORNADO-128

Weather and Vandal resistant surface mount with stainless steel clips and lamps. Emergency option available. Available in Silver.

























LUMENS

COLOURS

PART NO

LAMP TEMP **LUMENS**





COLOURS



PART NO





Fluorescent Lights



TORNADO SURFACE MOUNT LANTORNADO-214, LANTORNADO-228

Weather and vandal resistant surface mount with stainless steel clips and lamps. Emergency option available. Available in Silver.









ULB LOUVRED LANMOD128, LANMOD228

ULB louvered suspension or surface mount complete with lamps offering 5000 Lumens. Available in Silver.





INDIRECT T-BAR LANINDIRECT-236

Indirect recessed T-Bar complete with lamps. Available in White.



WHITE



T-BAR TROFFER LANRELAX-214

ULB Louvred recessed T-Bar Troffer complete with lamps. Plaster recess Kit available P.O.A. Available in White,



Fluorescent Lights



TROFFER LANCLASSIC228

Surface Mount ULB louvre troffer complete with lamps. Available in White.



LAMP TEMP LUMENS COLOURS PART NO

WHITE



T-BAR TROFFER

LANRELAX-128, LANRELAX-228

ULB Louvred recessed T-Bar Troffer complete with lamps. Available in 28W or 2x 28W. Plaster recess Kit available P.O.A. Available in White.





K12 DIFFUSED T-BAR TROFFER LANT-128, LANT-228

K12 Diffused recessed T-Bar troffer complete with lamps. Available in White.









LED WEATHERPROOF BATTEN

TORNLED20WIP654K, TORNLED40WIP654K

- Vandal Resistant
- LED Weather proof batten
- Opal diffuser to minimise glare
- Moulded polycarbonate body
- Stainless Steel clips
- Stainless Steel mounting brackets
- 4000K
- Tridonic Driver












LAMP TEMP **LUMENS COLOURS** PART NO OPAL OPAL





HOUSED LED DRIVER 8W LAN350MA8W

350mA polycarb housed LED driver. Note: Wired in series



























LAMP TEMP LUMENS **COLOURS**

PART NO

N/A



HOUSED LED DRIVER 18W LAN350MA18W

350mA polycarb housed LED driver. Note: Wired in series



















LAMP TEMP **LUMENS COLOURS** PART NO

N/A



LED DRIVER LANDC12V-9W

Constant voltage polycarb housed LED driver.





















N/A







LED DRIVER LCBI014-0700-IP20, LCBI015-0350-IP20

Dimmable via leading edge and trailing edge phase dimmers.

























LUMENS

N/A

LAMP TEMP

LUMENS

PART NO

PART NO









LED DRIVER 18W / 40W LANLEX18W12VIP67, LANLEX40W12VIP67

Constant voltage LED driver. IP67 dust and waterproof.













PART NO









LAMP TEMP **LUMENS**





PART NO





LED DRIVER 15W

LCI015-0350-IP20, LCI015-0700-IP20

Constant current LED control gear.



















LAMP TEMP

LUMENS

PART NO

PART NO



LED DRIVER 30W LCI030-0700-IP20

Constant current LED control gear.



















LAMP TEMP **LUMENS**

COLOURS

PART NO

N/A



LED DRIVER 35W LCU035-12-IP20, LCU035-24-IP20

Constant voltage LED control gear Indoor.



185mm



























PART NO









LED DRIVER 60W LCU060-12-IP20, LCU060-24-IP20

Constant voltage LED control gear Indoor.













60W











LAMP TEMP

LUMENS

PART NO

PART NO





LED DRIVER 100W LCU0100-12-IP20, LCU0100-24-IP20

Constant voltage LED control gear Indoor.



















LAMP TEMP

LUMENS

PART NO

PART NO







LED DRIVER 150W LCU0150-12-IP20, LCU0150-24-IP20

Constant voltage LED control gear Indoor.





















40.5mm







LCU0150-12-IP20

LCU0150-24-IP20



LED DRIVER 15W LCI015-0350-IP67, LCI015-0700-IP67

Independent LED control gear for LED modules.





























LAMP TEMP

LUMENS

PART NO

PART NO





PART NO

PART NO









LED DRIVER 30W LCI030-0700-IP67

Independent LED control gear for LED modules.



LAMP TEMP LUMENS COLOURS PART NO

N/A N/A N/A LC1030-0700-IP6



LED DRIVER 35W LCU035-12-IP67, LCU035-24-IP67

Constant voltage LED control gear Outdoor.



LCU035-12-IP67



LED DRIVER 15W LCU015-12-IP67, LCU015-24-IP67

Constant voltage LED control gear Outdoor.





LED DRIVER 60W LCU060-12-IP67, LCU060-24-IP67

Constant voltage LED control gear Outdoor.





LED DRIVER 100W LCU0100-12-IP67, LCU0100-24-IP67

Constant voltage LED control gear Outdoor.





LED DRIVER 30W 20201

30W 12V DC Weatherproof Constant Voltage LED Driver for use on LED strip lighting, garden lights, inground uplighters and much more. Parallel wired.





LED DRIVER 15W 20200

15W 12V DC Weatherproof Constant Voltage LED Driver for use on LED strip lighting, garden lights, inground uplighters and much more. Parallel wired.

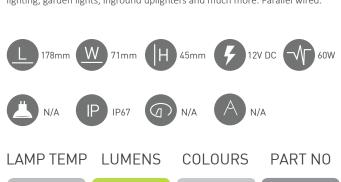


LAMP TEMP LUMENS COLOURS PART NO



LED DRIVER 60W 20202

60W 12V DC Weatherproof Constant Voltage LED Driver for use on LED strip lighting, garden lights, inground uplighters and much more. Parallel wired.





LED DRIVER 100W 20203

100W 12V DC Weatherproof Constant Voltage LED Driver for use on LED strip lighting, garden lights, inground uplighters and much more. Parallel wired.











PART NO









COLOURS

LAMP TEMP **LUMENS**



LED DRIVER 150W 20204

150W 12V DC Weatherproof Constant Voltage LED Driver for use on LED strip lighting, garden lights, inground uplighters and much more. Parallel wired.





















LAMP TEMP

LUMENS



LED DRIVER 200W 20199

200W 12V DC Weatherproof Constant Voltage LED Driver for use on LED strip lighting, garden lights, inground uplighters and much more. Parallel wired.





































LED TUBE LANLEDTUBE20W5K

SMD LED Tube with a high efficency diffuser, glare-free offering precise light distribution. The Aluminium heat sink helps to dissipate heat and extend product lifespan.

























LAMP TEMP **LUMENS**



PART NO

N/A



FLAT EARTH FLEX & PLUG LANFP1.2

2 pin, flat earth flex & plug.





REDUCER RING TO SUIT DOWN LIGHT LAN0007-WH

200mm reducer ring to suit 90mm cut out down light.

Note: Reducer ring only no gimble supplied. Available in White.

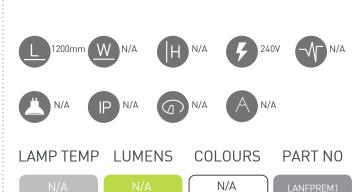


WHITE



ROUND EARTH FLEX & PLUG LANFPREM1

3 pin, round earth flex & plug.





REM-200 RF REMOTE CONTROL 50200

Featuring a 10 metre RF range, the Domus Remote Series allows for three speed fan control. Ideal for where wall switch plate controls are difficult to install. Includes wall mount bracket.





REM-205 LCD REMOTE CONTROL 50201

Accessible from a 10 metre RF range, the Domus LCD Remote Series with improved functions and LCD display allows for three speed fan control. Featuring light dimmer, ON/OFF fan and light function, as well as a 1-9 hour timer function. Ideal for where wall switch plate controls are difficult to install. Includes wall mount bracket.





















LAMP TEMP LUMENS

COLOURS

PART NO

N/A



WHITE

5020

Lamps & Components



ELECTRONIC TRANSFORMER LAN60VAFP

60VA electronic transformer complete with flex & plug.





N/A N/A LAN60VAFP



GU10 LAMP HOLDER ADAPTOR KIT LAN5111

GU10 lamp holder adaptor kit.



N/A



G4 HALOGEN BI-PIN LAMP LANPIN10


G4 Halogen Bi-Pin Lamp.



N/A



LAMP HOLDER LEAD LAN0012, LAN0013, LAN0014



Lamps & Components



HALOGEN LAMP IRC35W60DEG

Osram energy saving Infra Red Coated 60 degree MR16 low voltage lamp.



















LAMP TEMP **LUMENS** **COLOURS**

PART NO

N/A



HALOGEN LAMP IRC35W60DEG-RAD

Radium energy saving Infra Red Coated 60 degree MR16 low voltage lamp.























LAMP TEMP **LUMENS COLOURS** PART NO

N/A



ENERGY SAVING MINI SPIRAL LANTP4540-13W

Energy saving mini spiral compact fluorescent.























LAMP TEMP LUMENS

N/A

COLOURS

PART NO



TRISTAR TRISTARR4S

Tristar 45 degree beam LED with heat sink. Available in Silver.



























LUMENS LAMP TEMP



COLOURS

PART NO

Lamps & Components



TRISTAR TRISTAR-MR16-3K, TRISTAR-MR16-4K

Tristar non-dimmable 60 degree beam LED with heat sink. Available in Silver.



















COLOURS

PART NO



TRISTAR COLOUR CHANGE TRISTARRGB

Tristar colour change 60 degree beam lamp. Accessories-TRISTARREMOTE colour change remote. Available in Silver.





















LAMP TEMP LUMENS **COLOURS** PART NO



LED GU10 6W DIMMABLE LAMP LANLEDGU106W-3K, LANLEDGU106W-5K

LED GU10 6W Philips 3535 LED chip 240V Dimmable.

IP20



GU10

















LAMP TEMP LUMENS COLOURS PART NO



TRISTAR REMOTE

TRISTARREMOTE

Tristar colour change infra red remote to suit TRISTARRGB lamp. Note: Instructions available upon request. Available in Black.





















LAMP TEMP LUMENS

COLOURS

PART NO

BLACK

INGRESS PROTECTION (IP RATING)

1st Number	Protection Against Dust & Solid Objects
0	No protection
1	Protection against solid objects > 50mm
2	Protection against solid objects > 12mm
3	Protection against solid objects > 2.5mm
4	Protection against solid objects > 1mm
5	Dust Protected
6	Dust Tight

2nd Number	Protection Against Moisture
0	No protection
1	Protection against dripping water
2	Protection against dripping water tilted > 15 deg
3	Protection against spraying water > 30 deg
4	Protection against spraying water
5	Protection against water jet
6	Protection against heavy seas
7	Protection against the effects of immersion
8	Protection against submersion

Terms and Conditions

- 1. Any change which affects the trading address, legal entity, structure of management or control of the applicant will be notified to Lanark Trading Co. Pty. Ltd. (thereafter referred to as "The Company") in writing within seven (7) days of change becoming effective.
- 2. Payment of the account is to be made by the end of the following month. Net 30 days from date of statement.
- 3. Credit facilities may be withdrawn on overdue accounts and or accounts exceeding credit facilities.
- 4. i. It is expressly agreed and declared that the title to the goods/product shall not pass to the [buyer] until payment in full of the purchase price. The [Buyer] shall in the meantime take custody of the goods/product and retain them as fiduciary agent and bailee of the [seller].
 - ii. The [Buyer] may resell but only as a fiduciary agent of the [Seller]. Any right to bind the [seller] to any third party by contract or otherwise is however expressly negated. Any such resale is to be at arms length and on market terms and pending resale or utilisation in any manufacturing or construction process, is to be kept separate on its own, properly stored, protected and insured.
 - iii. The [Buyer] will receive all proceeds whether tangible or intangible, direct or indirect of any dealing with such goods/product in trust for [seller] and will keep such proceeds in a separate account until the liability to the [seller] shall have been discharged.
 - iv. The [Seller] is to have power to appropriate payments to such goods and accounts, as it thinks fit notwithstanding any appropriation by the [buyer] to the contrary.
 - v. In the event that the [Buyer] uses the goods/product in some manufacturing or construction process of its own or some third party, then the [Buyer] shall hold such part of the proceeds or construction process as relates to the goods/product in trust for the [Seller]. Such part shall be deemed to equal in dollar terms the amount owing by the [Buyer] to the [Seller] at the time of the receipt of such proceeds.
- 5. No claims for loss or damage in transit or for shortage in quantity will be entertained unless notice is given in writing within seven (7) days from date of delivery.
- 6. Goods returned will not be accepted unless a written request for credit has been approved by the Company. Goods returned shall be at the customer's expense.
- 7. The Company will not accept liability for any loss or damage to property of any nature in respect of any failure to deliver, or delay in delivery due to any case of whatever nature not within the control of the Company.
- 8. Enforcement expenses may become payable under credit facility in the event of a breach. The credit applicant must pay any reasonable expenses incurred in enforcing the agreement in the event of default.
- 9. The Company reserves the right to use the services of credit reporting service and mercantile agent.
- 10. i. All Company luminaires are warranted for 1 year from the date of installation, provided they are free from defects in workmanship and materials provided, the equipment is used on proper voltage supply and has not been subjected to misuse. The Company will make necessary replacements of faulty component parts during this time without charge upon return to our premises. We will not be responsible for charges incurred by other parties for the rectification of our lighting equipment either during the installation period of the maintenance period unless such charges have been previously submitted and approved in writing by the Company. We reserve the right to use our own maintenance facilities for such rectification.
 - ii. This warranty does not cover any lamps, tubes, transformers, starters, control gear or other components of light fitting components that are subject to manufacturer warranty.
 - iii. Our goods come with guarantees that cannot be excluded under the Australian Consumer Law. You are entitled to a replacement or refund for a major failure and compensation for any other reasonably foreseeable loss or damage. You are also entitled to have the goods repaired or replaced if the goods fail to be of acceptable quality and the failure does not amount to a major failure.
- 11. Measurements provided are accurate at the time of publication but may vary within the manufacturing process. Users are advised to confirm exact specification prior to installation. The Company reserves the right to improve, modify or update any designs without prior notice.

Warranty Terms

- 1. No warranties except those implied and which cannot be excluded by law are given by Lanark Trading Company PTY LTD in respect of Goods or services supplied.
- 2. Lanark Trading Company PTY LTD in its absolute discretion provides a 12 month warranty from the date of purchase or supply to the first on-user.
- 3. Any breach of condition or warranty is limited to the repair or replacement of the Goods, the supply of equivalent goods, as determined by Lanark Trading Company PTY LTD.
- 4. The above warranty is in addition to the warranties and conditions implied by Part V Division 2 of the Trade Practices Act 1974 or by applicable State Acts and Territorial Ordinances to the extent that such implied warranties and condition incapable of being excluded here from. All other warranties and conditions are hereby expressly excluded.
- 5. All Company luminaries are warranted for 1 year from the date of installation, provided they are free from defects in workmanship and materials provided, the equipment is used on proper voltage supply and has not been subjected to misuse. The Company will make necessary replacement of faulty component parts during this time without charge upon return to our premises. Lanark Trading Company PTY LTD will not be liable for any electrical costs incurred if Lanark product/s are deemed faulty after installation. Goods need to be returned to the place of purchase, whereby Lanark Trading and Customer (not end user) will follow standard procedure to remedy situation.
- 6. Any luminaries installed in conjunction with PE Cells or Occupancy Sensor will void the standard warranty. The warranty will be reduced to 6 months from date of sale.
- 7. Faulty Goods All goods claimed as being faulty and returned within 12 months of date of invoice shall be either repaired or replaced at the sole discretion of Lanark Trading. The faulty goods will need to be sent back with an approved Goods Return Authority return number.
- 8. Lanark Trading Company PTY LTD shall not be liable in any way whatsoever for any advice, assistance or representation given or omitted to be given in respect of products and services other than those directly provided by Lanark.
- 9. In no circumstance whatsoever will Lanark Trading Company PTY LTD be liable for loss of profits, contracts, goodwill, business, and anticipated savings and rectification costs for third party claims.

LANARK TRADING CO. PTY LTD

7 Pitino Court Osborne Park 6017

> Ph: 08 9446 8922 Fx: 08 9446 8498

E: lanark@lanarktrading.com.au W: www.lanarktrading.com.au



